Table of Contents

Getting Started: System Requirements	
Chapter One: Letter of Introduction	į
Chapter Two: Tutorial and Quick Start	,
Chapter Three: Starting a Game .8 Pre-designed Scenarios .8 Saved Games .8 Random Map Setup .8 Presidenté Setup .9	3
Chapter Four: Game Interface .1 Info Bar .1 Map Area .1 Circle Window Area .1 Central Control Panel .1 The Almanac .1	1 2 3
Chapter Five: People	22
Chapter Six: Buildings 2 Types of Buildings 2 Construction 2 Building Administration 2	25
Chapter Seven: Economics 3 Tourism 3 Foreign Aid 3 Expenses 3 Swiss Bank Accounts 3	35
Chapter Eight: Politics 3 Internal Politics 3 Elections 3 Foreign Politics 4 Uprising Coups, and Rebellions 4	57 59

napter Nine: Strategies	43
hat's on the CD	45
ppendices	46
Building Types	46
People Types	59
Presidenté Attributes	63
Edict List	70
Hot Keys	75
redits	76
astomer Support	80
cense Warranty	81
otes	83

GETTING STARTED

About Tropico Gold

The Tropico Gold contains the original Tropico game, the Paradise Island expansion, twelve new scenarios, the Official BradyGames Guide to Tropico, and a video entitled Tropico: Behind the Game which takes a behind-the-scenes look at how PopTop Software developed Tropico.

The Appendices to this manual (and the manual itself), as well as the BradyGames Guide, are included on the CDs as Acrobat files. You can view these with Abobe's Acrobat reader, a free download from www.adobe.com. You can also print these files as well.

Tropico: Behind the Game has a running time of about 23 minutes and has been broken up into four sections for easier viewing.

If you're eager to seize the reins of power and begin your rule as El Presidenté, we suggest you jump to Chapter 2 Tutorial and Quick Start after you install Tropico Gold. This quick start chapter will have you up and running and oppressing your people in no time!!

Minimum System Requirements

Processor: 100% PC Compatible

Operating System: Windows® 95/98/ME/2000/XP CPU: Pentium® II 200MHz processor or equivalent

RAM: 32MB RAM

Hard Drive Space: 1400MB

Graphics: DirectX 7.0 compatible 4MB video card Sound Card: DirectX 7.0 compatible sound card Keyboard & Mouse: Microsoft® compatible

Installation

Insert the Tropico Gold installation CD-ROM into your CD-ROM drive. Follow the onscreen instructions to install the game to your hard drive. Installation is a one-time process that will only take a few minutes.

If for some reason the installation screen doesn't appear or if you have CD/CD-ROM Autoplay disabled, double-click on "My Computer", then locate and double-click on the icon for your CD-ROM drive. Double-click on "SETUP.EXE"(in the root of the CD) to begin the installation process.

When half way in to the install you will be asked to swap disks. At this point, please insert Disk 2 Data.

CHAPTER ONE LETTER OF INTRODUCTION

December 17, 1949

Desk of the President Tropico Palace 1 Palace Plaza St. Tropico

Señor Presidenté,

The former Presidenté Ramirez Zepata requested a compilation of informative reports on the state of Tropico at the start of his regime. As you know, Presidenté Zepata's reign was rather short before he succumbed to that sudden case of food poisoning (or was it a heart attack? No, that was three Presidentés ago).

Though the late Presidenté never had the chance to see the finished reports, we're sure they will be most helpful to you. The reports should be quite helpful in teaching you how to be a most excellent El Presidenté. And let me add how fortunate for all Tropicans that you insisted on serving as our leader! Such a personal sacrifice!

Because you have had so little time to fully absorb your rapid rise to power, it might be of some help for me to explain some of the current economic and political intricacies here on Tropico.

As you know, Tropico is a small, underdeveloped, relatively impoverished Caribbean island quite remote from anywhere else. As Presidenté, you have considerable flexibility in what goals you pursue and how you pursue them. Nonetheless, you must deal with a few cold realities.

Your hold on power is rather tenuous. The easiest way to prolong your reign is to make your people happy. In general, your Tropicans want good jobs that pay well, good housing, adequate medical care, varied and inexpensive entertainment, low crime and high liberty. Unfortunately, they start off with almost none of this. To build the island paradise your people crave, you will need money.

The Tropican economy is, at present, principally based on low-value agriculture. While this keeps your people fed and generates a trickle of cash, you will want to branch out. Fortunately, if you befriend the United States or Russia, they may grant you large amounts of foreign aid for economic development.

Early on, you can develop lucrative cash crops like tobacco and sugar, as well as logging and mining. Later, you may build factories to produce cigars, rum, jewellery, and other exports that the wealthier countries crave. If you are truly skilled, you can even develop a highly lucrative tourist trade, bringing American tourists with fat wallets to get sunburned on Tropico's beaches.

Unfortunately, building the structures for a growing economy and for your people's social services takes time, and your time is limited. Initially, your people are willing to tolerate poor conditions and give you a political 'honeymoon', but if things don't improve quickly, they will start to grow upset with you. Also, as years go by, your population will grow quickly from a steady flow of immigrants as well as from Tropico's famously high birth rates. A rapidly growing population with poor social services is political dynamite. Fortunately, you have a few tools at your disposal to help diffuse the situation. As supreme ruler, you may issue edicts that attempt to please various factions on your island. Or, if they can't be pleased, you can make sure they fear you. You may build a large army and encourage favour with the generals by paying them well (perhaps even the occasional bri... err... bonus). You can even declare martial law, though such a drastic step has risks of it's own.

I realise that you are anxious to start your rule, and perhaps you do not have the patience to absorb such a large handbook as this one. With that in mind, I have prepared a special tutorial for you, which will walk you through the major functions of the world of Tropico and teach you how to exert your rule. I strongly suggest you go through this tutorial. I have also written up some notes that I modestly named a Quick Start Guide. These will help you get straight into Tropico without reading the rest of this handbook, though of course the handbook contains a much fuller explanation of Tropico.

My Presidente, many who have held this office before you have failed, but I see great promise in you. Stand strong, and you may become one of the greatest leaders in our history. Fail, and you will stand alone, without friend or family, a speck in the ocean of history... and no one will care.

Buena suerte.

Miguel Cervantes

Miguel Cervantes

Librarian of the Presidential Palace

CHAPTER TWO TUTORIAL AND QUICK START

"Dictators ride to and fro upon tigers which they dare not dismount. And the tigers are getting hungry." -Sir Winston Churchill

TUTORIAL

We recommend you begin with the Tutorial, prepared especially for you. It will teach you the basics of life on Tropico and allow you to begin your regime very quickly. After you play the tutorial, you might want to play another three scenarios designed for new players, El Presidente's First Day, Second Day and Third Day. These scenarios mix in basic and advanced tips about different topics, such as housing and the basic Tropican economy and are designed to be a bit easier than the normal scenarios. You should also read the quick start guide below.

QUICK START GUIDE

- Start a game with a random map and accept all the defaults. This will give you a modest sized island with a Communist government and four farms.
- As the game starts, pause the action. Now look around your island and note where things are.Pull back to the most distant view.
- 3. Now, with the view pulled back, go into "Info Mode" by clicking on the eye stamp. You want to check your starting farms to see what crops might grow. You have started with 40 Tropicans, yet a farm typically feeds 30. This means you want to convert two of your four farms to cash crops. If you can find a crop that can also double as food as well as cash, like bananas, so much the better. Just so you know, It takes about a year to plant, grow, and harvest a crop (longer for certain cash crops), plus about another year for the crops to be hauled to a dock, loaded on a freighter, and sold. Convert two of your farms to cash crops.
- 4. Now raise wages to make your people happy and attract immigrants. If Tropico enjoys higher wages than neighbouring islands, people will flock to your country. This is important because it will be 13 years before any new Tropicans born will be able to work, so you need immigrants to grow your workforce. At the start all of your workers except the one palace guard are uneducated. Raise the pay level of your uneducated workers from \$5 to \$7 or \$8 by control clicking on the farm's wages. Then click on the palace to select the guard and raise his pay.
- 5. Now limit the number of teamsters your island can have. Fast Frederico takes no side in the eternal struggles between labour and management, but in your early years you simply have nothing for them to haul, so find the Teamster's office building, select it, and click on the empty worker slots to force the building to leave the slots empty. Oh, and it may not be a good idea to fire any Teamsters. An out-of-work Teamster is an angry Teamster.

- 6. Now go back to "Info Mode" and check the mineral deposits on your island. They are randomly distributed each game, but if your luck holds, you might have a goldmine near your palace. If you do, build a mine. If you don't, it's best to wait until later in the game to start mining, but find some other building to bring in extra cash, such as a logging camp built in a nearby forest.
- 7. Besides raising wages, the other important aspect of your Tropicans' lives that you can influence to make them happy is to get them out of the shacks and into better housing. Build a tenement. Don't build it just anywhere, though. You want to build near your palace and on flat land, if possible. Building on flat land means less grading needs to be done and you'll get your fine new tenement building faster. Press G on your keyboard to see a mesh overlay of the land to help you select a good, flat location. Press G again to turn off the mesh.
- 8. The game begins to get more open-ended at this point. We recommend you build a second Construction Building about now. You'll need plenty of construction workers to build new buildings as the years pass, and this helps ensure that you'll have them. You'll want to locate this building along the direction where you want to expand and develop.
- Next we suggest you again upgrade the housing for your people. Build an apartment building.
- 10. Now is a good time to check the happiness levels of your people to gain some insight into the building paths that you might pursue. Click on the island's population display in the lower right corner to bring up the Almanac with the People's List displayed. Next select "All Residents Happiness". This will display your Tropicans, showing you which ones are happy and which are unhappy. You can select individual Tropicans from this display and see what categories in particular they are unhappy in.

Now your course of action can diverge widely. At some point you will have to move from an agricultural-based economy to something better - mining, logging, tourism, etc. To supply educated workers for the new industries you create you will need a high school. Uneducated workers cannot work in many of those industries, and it is expensive to import them. Whatever you do Presidenté, remember that one of your chief goals will always be to build in a way that most increases the happiness of your people for the least amount of cost.

CHAPTER THREE STARTING A GAME

Starting a new game

Press the 'Game' option, and you will be taken to a large tapestry hanging on the wall. Your reign as Presidenté will begin with this tapestry, so please familiarise yourself with it.

Pre-Designed Scenarios

The top, left-hand section of the seal, containing the image of a book, allows you to access a predesigned scenario. Selecting this option will reveal a menu of pre-designed scenarios and a preview map for the selected scenario. Double-click on a scenario title to begin the scenario.

Saved Games

Select the top right-hand section, with a locked box and a key, to load a saved game. If you have saved many games, you may need to pull the slider on the rope to see them all. Double click a saved game name to load that game.

Random Map Setup

Once you select the random map option, you will craft your new Republic. You will create the island itself and then set the political landscape for you to rule.

Physical Island Setup

You set the island size, elevation, and vegetation, each of which will affect the Difficulty Rating for the game (see below). The choices you make here will factor heavily in your economic options in the game. For instance, a mountainous island is excellent for growing coffee, but poor for sugar. Once you are satisfied with the settings, hit the OK stamp to proceed.

Political Island Setup

The next panel sets the political landscape. Note that different rulers might pursue different Victory Goals, and we accommodate that here. If you desire only to amass great personal wealth, choose the Victory Goal "'tis Money That Makes The Man".

You may also set the level of economic difficulty and political difficulty independently. At lower economic difficulty settings, your people produce more and demand less economically, and it is generally easier to make a profit. At lower political difficulty settings, your political 'honey-moon' will last longer, and overall, your people will be less inclined to revolt against you and more inclined to vote for you, should you have free elections.

"Sandbox" mode

Though not a labelled option, if you simply want to play the game without economic or political cares, the lowest difficulty levels of each of these disable economics and politics respectively. This will allow you to spend an unlimited amount of money and will not have to worry about losing political power in any way.

Game length

Finally, you can choose the game length - at the end of this period of time you will receive a score based on how well you have met your victory goals. However, if you want to keep playing beyond that time limit, you can; you just won't receive a score for the extra time.

When you are satisfied with your choices, click the OK stamp to continue your game setup.

About the Difficulty Rating: The settings you make on the island setup screen determine the difficulty rating of your game. For example, a larger island gives you more room to build, thus making for a lower difficulty rating. Instead of pre-set difficulty levels, Tropico allows you to make the game as easy or as hard as you wish. Besides making a more challenging game, a higher Difficulty Rating also provides a bonus to your final score.

Presidenté Setup

The folder on the desk contains a number of dossiers of people who have desired at some point to rule an island such as Tropico. Please choose the one that most accurately reflects you. Each of these people has a set of traits that give them various bonuses and penalties in ruling Tropico - you can accept their default traits and begin your regime immediately, or you can inspect and alter them by choosing 'View/Edit Dossier'.

Editing the Dossier

If you choose to edit the dossier, there are five pages you must inspect and select from. The choices you make in setting up your reign, especially in reference to yourself, will have a profound affect on the game. They will determine your strategies, priorities, strengths, and weaknesses.

For your convenience, Appendix C provides the list of choices and their effects for Background, Rise to Power, Qualities, and Flaws.

<u>Background:</u> Select one option from the list provided. In order to help you, we have provided a page on the right to explain the effects when your cursor is over an item in the list.

Rise to Power: The second section lets us archive the manner in which you came to power. Once again, this is important to how your people and other countries think of you.

Qualifies: The section after this tells us your Qualifies. You must select two. Again, these affect the people and the affairs of Tropico.

<u>Flaws:</u> You must select two Flaws in the fourth section. This is mandatory and will help us understand why some factions might possibly dislike you.

Summary: I, The game will quickly calculate a Summary in the final section to show you how all of the previous choices add up.

When finished, click the Ok stamp to begin your game. The new island of Tropico is quickly generated and your rule begins...

CHAPTER FOUR GAME INTERFACE

"War is peace. Freedom is slavery. Ignorance is strength." -George Orwell

Every ruler must have a good understanding of how to exert his or her control upon the will of the people. You influence the Tropicans through the interface, of course, detailed below.

MAIN WINDOW

This is your view of Tropico. You will not only watch the daily lives of your populace play out here, but you can select people or buildings to find out more about them or, in the case of buildings, to exert your control over them.

INFO BAR

The information at the bottom of the screen displays text as the cursor moves over certain items, such as a person, a building, or virtually any item on the interface. The Info Bar also tells you if an item can be clicked on for more information. For example, when the cursor is over the Date in the Circle Window, the Info Bar tells you that you may click on the Date to open the Almanac.

MAP AREA

This area of the interface is used to control the view of the world presented in the Main Window. The Map Area includes several parts:

Radar View

Shows a top-down view of your island. A white square represents the area currently displayed in the Main Window. You may navigate to view an area in the main world by clicking an area in the Radar View. Buildings appear as black areas on the Radar View.

Rotate Buttons

Located below the Radar View, the Rotate Buttons allow you to rotate your view of the Main Window left and right. The orientation of the Radar View will rotate to match. A white N always indicates which direction is north as the view rotates.

Zoom Buttons

Located above the Radar View, the Zoom Buttons allow your view of the world to zoom in and out. The farthest zoom allows you to see the entire island at once. The white rectangle in the Radar View will grow or shrink to reflect the visible area in the Main Window.

Mouse Wheel Control

The map can also be navigated with the mouse. Holding down either the right mouse button or the mouse wheel (if available) while moving the mouse scrolls the main window map around. Spinning the mouse wheel up and down zooms into and out of the map.

CIRCLE WINDOW AREA

The Circle Window Area provides an at-a-glance summary of your island's most vital information.

Circle Window

The large round window's contents change based upon what action you are taking. For instance, when a person is selected, the Circle Window monitors their movements around the island.

Speed Control

The rate at which time passes on the island is controlled with the six vertical bars to the bottom right of the Circle Window. The bars become green to reflect the current speed and can be clicked on directly to change the speed. The shortest bar on the left represents Pause.

Island Stats Panel

Below the Circle Window is a set of four information fields:

National Treasury: Displays the current amount in the national treasury account. Clicking this field brings up the Economics page of the Almanac.

Date: Displays the current date. Clicking this field brings up the Overview page of the Almanac.

Swiss Bank Account: Displays the current amount in your personal Swiss Bank Account. Clicking this field brings up the Overview page of the Almanac.

<u>Population:</u> Displays the current total population of Tropico (excluding tourists). Clicking this field brings up the Lists page of the Almanac.

Happiness Bar

The yellow bar directly beneath the four boxes listed above is the Happiness Bar. This bar shows the current overall happiness of your islanders. As your population becomes happier, the yellow bar will grow from left to right to fill the channel. Clicking on this bar brings up the Lists: Happiness page of the Almanac.

Options Button

The final portion of the Circle Window Area is the Options Button, located below and to the left of the Circle Window.

Almanac: Opens the Almanac, a book with a vast wealth of information for your reference. The Almanac is discussed in more detail later.

<u>Settings</u>: Opens the Settings booklet. This allows you to change sound and graphics settings, as well as some general preferences.

Load Map: Opens a window for loading previously saved games. To open a saved game, either double-click the name or select the name and hit OK.

Save Map: Opens a panel for saving games. A list of other previously saved games appears in white. A yellow line of text at the bottom of the panel displays the current default name for the game file. Click on the yellow text in order to rename the game before saving, then hit OK. You may save over a previously saved game too.

Main Menu: Returns you to the Main Menu displayed in the Presidenté's Office. From here, you can start a new game.

Quit: Shuts down the program and returns you to the desktop.

Cancel: Returns you to your game, without any further changes.

CENTRAL CONTROL PANEL

The Central Control Panel is used to order the construction of buildings, issue edicts, view information regarding your island and interact with buildings and people. Most of this will be done by selecting one of the three Mode Buttons stacked on the left side of the Central Control Panel.

You can switch from any Central Control Panel mode to another by selecting the appropriate button. If you wish to exit a mode without entering another, hit the ESC key.

Building Mode

Building Mode is used to order the construction of buildings, roads, statues, and ornamental plants, as well as to bulldoze an existing structure. When you enter this mode, a row of ten Subgroup Tabs appears across the top of the Central Control Panel. These tabs represent the subgroups that the buildings are organised into. The buildings of the currently selected subgroup are shown in a grid of panels below the Subgroup Tabs. The name of the building appears in the Info Bar as your cursor moves over each panel.

For a chart showing building types and information, see Appendix A.

Building Selection

The selected building has a yellow outline around it. A preview of the building appears in the Circle Window, along with the construction cost and any other requirements. If the requirements have been met, they will be white. If not, they will be red. Some building panels have a Cycle Button on the lower right corner. Use this button to cycle through variants of the building. In some cases, such as the house, the variants are cosmetic and do not affect gameplay. In others, such as the dock, the variants allow you to select the orientation of the building relative to the coast. In still other cases, the button allows you to cycle through different resource options, such as which crop is grown or which ore is mined.

Ordering Construction

Once you have selected a building, move your cursor onto the Main Window to order its construction. If you meet the requirements to build the building (i.e. you have enough money, etc.), and if the building is in a valid location, it will turn green, indicating that it is placable. If it turns red, it is not placable. It can sometimes be tricky finding a valid placement location for a large building. Further details can be found in Chapter 6 - Buildings.

Edict Mode

Issue your edicts (laws) from the edict panel. Begin Edict Mode by selecting the button shown to the left. As with the Building Mode, there are a number of Subgroup Tabs, with a set of icons for different possible edicts in each subgroup.

For a chart showing all possible edicts, see Appendix D - Edict List.

Selection

The selected edict has a yellow outline around it. The name and requirements for the edict appear in the Circle Window. If the requirements have been met, they will be white. If not, they will be red.

Edicts are issued in two wavs:

Individual Edicts: The first subgroup of edicts (including bribe, arrest, etc) all target an individual person. If you have met the requirements for the edict, simply select a targeted unit on the main map. A floating tag icon will appear above the selected person and the proper authorities will attempt to carry out the edict. (Some edicts, such as arrest, may not succeed - the target may flee or fight back.)

Global Edicts: The remaining four subgroups of edicts (including praise U.S., industry ad campaign, prohibition, etc.) contain global edicts - they don't target a specific person or place. Click on the scroll button in the Circle Window to view more information on these edicts, and, optionally, issue the edict.

Cancelling an Edict: While some edicts cause a single event to occur, other edicts remain in place forever, unless and until you cancel them. Some of these edicts have an ongoing cost (such as the literacy program), and you might wish to stop them at some point. To cancel such an edict, select it in the Edict Mode. Instead of a Scroll Button, the Circle Window will contain a Cancel Button. Clicking the Cancel button immediately revokes the edict.

Info Mode

A fremendous amount of information is available, covering soil quality, mineral resources, crime, pollution, religious sentiment, building profitability, feelings of liberty, job happiness and much, much more. Select Info Mode, and again, you'll be presented with five Subgroup Tabs, each of which has a set of icons below that you can select for different types of information. The three types of information presented are:

Ground Overlays

Cause the ground (and, in some cases, the water) to become a bright colour gradient ranging from green to red. The Circle Window tells you the meaning of the different colours for that overlay. In general, green is good, yellow is fair, and red is bad.

Population Arrow Overlays

Cause arrows to appear over your citizens. The colour of the arrows ranges from green to red to show each person's rating or opinion on different subjects such as job quality, leadership and happiness.

Building Overlays

Cause applicable buildings to brightly glow a colour ranging from green to red. As with the previous overlays, the meaning of the colour is given in the Circle Window.

THE ALMANAC

You access the Almanac through the Options Button. The Almanac is sorted into six categories. Tabs along the right side are for quickly jumping to the information you want.

Hyperlinks

Any item that is written in yellow text is really a link to more detailed information about that item. When you jump about in the almanac via the text links, don't forget that there's a back button at the top to return to your previous link.

Overview tab: On the main page of the Overview tab, there is a chart at the bottom of the page. The items all have checkboxes associated with them. You can toggle the chart lines on and off by clicking on the appropriate boxes. We've tried to colour code each line.

<u>People section</u>: The People section provides an overview of the lives of your citizens. However, for greater detail, we've linked many of the items on the page directly to the Lists section.

Politics section: There are several important features in the Politics section. First, your own character information (as chosen during the game setup) can be found in this section under «View Character». Also, note the «View Factions» item. If you use this link, the page will turn to a new sheet that lists individual factions. Selecting a faction will show you how that faction feels about you personally. I would recommend becoming familiar with these opinions. The faction leader picture on a faction's page can be used to select that individual. Some Presidentés have even been known to issue an edict to arrest a leader of a particularly troublesome faction.

<u>Economy section</u>: We have gathered a lot of statistics and numbers in the Economy section. We also keep a record of export prices in here, and we track the profitability of your economy, including tourism.

Lists section

The pages beneath the main Lists page show the individual people on your island, grouped according to many different factors. Their names will appear in the Info Bar as your cursor passes over them in the Almanac. You may select the person in the main interface by clicking on their image in the Almanac.

Score section

Finally, the Score page lets you know how you are doing. Your score is determined by several factors that we have listed for you. The exact factors and value of those factors in determining your score is determined by what kind of Leadership Goals you chose in the game's setup.

Closing the Almanac

When finished with the Almanac, click on the blue Exit bookmark.

Accessing the Almanac

By default the Almanac is displayed at the end of each year, but you can also view it at any time by pressing the "A" key or the Options Button.

CHAPTER FIVE

PEOPLE

The true power on Tropico lies with the people. If you should lose their favour, you will most likely lose your power as well. Your people are also the engine of your economy, and you will need money to make the people happy.

The problem is that you do not directly control your people. All you can do is give them reasons to act as you want them to. To get them to work at a new building, raise the pay there. To get them to vote for you, or at least not to rise up against you, make them happy by providing food, housing, medical care, and much more.

Everyone is an individual person in Tropico. Your people have ambitions and dreams of their own. They have families. They have jobs, opinions, and experiences. The same actions that might cause one Tropican to praise your name might cause another to take up arms against you.

Although you cannot directly tell a citizen what to do, you can study them closely for clues as to their attitudes and reactions to your rule. Most information is available simply by clicking on a citizen (the information differs somewhat for tourists - which will be presented later in this chapter).

Understanding your citizens

The information on your citizens is divided into 7 panels (Overview, Happiness, Politics, Job and House, Family, Skills, and Thoughts). Select a panel by pressing the corresponding Tab Button.

Overview

Details the basic information about an individual, including their current needs. The 5 bars on the right (Hunger, Rest, Religion Need, Entertainment Need, Health Care Need), indicate the citizen's current need for those services. When a person has just completed a good night's sleep, their rest bar will be completely full and green. As the person moves about, the rest bar decreases (and turns from green to red), until, eventually, they have to stop working or going about their business and return home for a good night's sleep.

Time in Tropico works differently. There aren't any 'days' or 'weekends'. Tropicans need to sleep after they have performed a certain amount of activity (strenuous activity, such as hauling, tires a person quickly) rather than at a certain time of day.

The other needs bars work in the same manner, although they generally decline slower - people need health care much less than they need to sleep. If you do not provide the needed service (such as a clinic for medicine), the individual will satisfy his need by himself. However, the result will be quite unsatisfactory, and the person will grow unhappy with you in that area.

Happiness

Each person has an overall happiness rating - how content they are with their lot in life, which in turn, reflects on how they feel about your rule. Overall happiness is driven by many individual factors, and at any given time, for any given person, some factors may be more important than others. Religious happiness is most important to a devoutly religious person. Health care is generally more important to the elderly. Job quality is among the most highly important factors to most citizens of working age.

The happiness panel lists all the individual factors of happiness as well as the overall score, which is a weighted average of the individual scores. The most important factors for any individual are the ones labelled in bright white text. Those with dark grey labels are comparatively unimportant.

Food

People need access to food. They will automatically walk to buy their food, but it needs to be available, and in sufficient quantities. A lack of food will not cause immediate mass starvation your people are resourceful, and are used to scavenging food from the environment when Presidentés fail to provide it for them. However, there will be some starvation deaths, and those who survive will become quite unhappy in this area, quite quickly. Locations at which people may pick up food supplies are food producing farms, ranches, marketplaces, and fisherman's wharves. Food can also be obtained at restaurants, but the meal must be eaten there - restaurants are not the primary food providers for Tropican citizens (they do not have the money to frequently visit such extravagant places).

Housing

Everyone has a place to live. If you do not provide them with one, they will build their own shack from scrap materials. However, they do not like living in shacks. You have several housing options at your disposal. There are individual houses, tenements, apartments, luxury houses, rural houses, condominiums, and bunkhouses. These accommodations each offer a varying degree of satisfaction to your citizenry, but all are preferable to the shacks. Make note that you may charge rent for all housing except for the shack. A family will spend no more than one-third of it's monthly income on rent, so if a man and a woman earn \$5 per month each (\$10 combined), they will spend no more than \$3 on rent. Since some of your citizens have no monthly earnings (retirees, unemployed workers), if you charge rents for all housing, then you will force these people into shacks.

The better the quality of housing that a person lives in, the higher their housing score will be. Housing quality is determined primarily by the type of housing (mansions are better than shacks), but location also has a small impact - a house in an area with a high environment score is better than a house in a slum.

Religion

Your citizens vary widely in their level of religious piety. For some citizens, religion is paramount, and a lack of an adequate worship facility will quickly lead to unrest. To serve your people's religious needs, build a church or a cathedral. A cathedral is more expensive, but provides a better religious experience, leading to higher religion quality scores for your people.

Entertainment

Your people want to be entertained. You can even earn back much of the salary you pay them by erecting entertainment establishments. There are many forms of entertainment you can provide. For a casual night out on the town, there are pubs, restaurants, and gourmet restaurants. Sports fans will love going to see a game at the sports complex. And then there are a few options that may conflict with the religious community-casinos, nightclubs and cabarets.

An individual will spend no more than one month's salary on entertainment, so again, if you charge a fee for all entertainment, some individuals will do without. In general, expensive diversions (casinos, gourmet restaurants, etc.), provide a better quality of entertainment and result in higher entertainment ratings. However, each individual has their own entertainment preferences - some like to drink at pubs or night-clubs while others prefer gambling at casinos. By building a variety of entertainment venues, you have something for everyone.

Health Care

Without health care, your people will not live long. Like religion, health care is always free in Tropico. You will spend money building clinics and hospitals, then hiring doctors to work there, but you will make nothing back... other than a healthy society fit to work long, productive hours. As a bonus, a healthy society will not get upset because of a miserable health care system. Hospitals cost more but provide better care, leading to higher health care happiness by those who visit there.

Crime Safety

Muggings, thievery, murder... these naturally upset your people. As the population density increases, and as the seedier establishments (nightclubs, cabarets, etc) are built, the crime in an area increases. You can see the crime levels for your island in Info Mode, with the crime overlay. Your soldiers have a small crime reducing effect, though for pure crime fighting ability, policeman are best.

Note that if you plan on building a tourist trade, tourists are especially sensitive to crime. For tourist areas, build plenty of well-staffed police stations.

Liberty

If your people feel free, they will be much happier yet harder to control and will become very irritable if you try to restrict their rights later.

The amount of liberty a person feels is based on a number of factors. A large number of soldiers in an area reduces liberty. Policemen also hurt liberty, but only at one quarter the rate of soldiers. A free press increases liberty (newspapers, TV, radio). Fair and free democracy increases liberty - electoral fraud or bypassed elections hurts it. Even your character traits often have a large effect on liberty.

Deciding how much liberty to allow your citizens is quite tricky - pull your soldiers off the streets, and your people may be freer, but they will also be free to revolt. Hold honest elections, and your people will also be free, but what if you lose? You will have to make these hard choices yourself.

Job

Job happiness is straightforward. Mostly, your workers want to be well paid. The better the pay, the higher the job quality (for the most part). There are a few secondary concerns, however

Educated workers want jobs that use their skills; try to have adequate jobs so that college graduates don't have to work as farmers. Pay raises trigger short term increases in job happiness above and beyond the simple higher pay level (It's nice to make 10% more money, but the feeling of getting the raise itself also shows that you're valued and, in the short term has a significant impact itself). Conversely, pay cuts hurt worker morale more than a corresponding pay raise increases it (so try not to jiggle pay rates up and down too often). Some buildings have upgrades that you can build (such as skylights) raise job quality for those who work there.

One more important note: Your islanders do not live in a vacuum; they compare themselves and their pay to those around them, especially to those on other Caribbean islands. The long-term trend has been for wages to increase slowly throughout the Caribbean, and this can be expected to continue. A worker who might be satisfied with a wage of \$10 per month now might need a wage of \$15 per month 20 years from now to feel the same satisfaction. Make sure your economy grows so you can support higher wages for your people.

Respect

The people have strong feelings towards their leaders, beyond their day-to-day feelings about their own lives. Intellectuals may resent you, even as they personally prosper, because you have chosen to cater to the masses rather than the elite. A happy farmer may despise you if you arrest and jail his father. Political respect is hard to earn, but it is often the most important factor in a person's overall happiness with the government. Respect is primarily based on how the factions they belong to feel about you. If you are a communist

and have worked hard for the peasant classes, then most of the communist faction will respect you and most capitalists will not.

You can improve respect on a wide level by improving relations with the different factions on the island (see Chapter 7 - Politics), or improve them on the individual level with bribes. Your character traits will have a large impact on which groups respect you and which don't - if you were put in power by the KGB, after graduating from Moscow U., you'll have a hard time earning the respect of a die-hard capitalist no matter what you do.

Overall Happiness -

The culmination of all the other factors, this is determined by averaging together the factors listed above, weighted more towards those that are more important to each person. In the end, this is the one that matters. You don't need to keep happiness high, necessarily, and you can't please everyone. You do need to keep this balanced with your military power, or everything will come toppling down. And as a word of warning, if the military IS the unhappy group, you'll have a real problem on your hands- a coup d'etat. Unhappy citizens may sneak off and join a rebellion, or may trigger a sudden street uprising. See the Chapter 8 - Politics for more information on coups, rebellions, and other threats to your rule.

Politics

People are afraid to be alone. They feel safe in numbers. For this reason, they will belong to factions. Every citizen is a member of certain factions. Some people believe in their faction's tenets very strongly, and this, too, is shown in the politics tab. You can also see the respect they hold for you. Detailed faction descriptions can be found in Chapter 8 - Politics.

Job and Housing

This panel repeats the individual's job and housing happiness from the housing panel, as well as showing a picture of the person's workplace and home. Click on the picture for details.

Family

The people of Tropico feel great loyalty to their families. If you abuse a man by jailing or even killing him, his wife and children will not soon forget your deeds. A married couple always lives together (there is no divorce on Tropico), along with any minor children they have. You can examine one of the shown family members by clicking on their image in this tab. A family member is only shown if that person is still alive and selectable on Tropico.

Note that while this tab only displays the parents, spouses, and children of your Tropican, the people remember a much more complex family tree. They keep track of brothers, aunts, cousins, nephews, grandparents, and more (action against an individual has only a low effect on relatives far away on the family tree). You may also notice a family resemblance between parents and children in attitudes, intelligence and other individual traits.

Skills

Workers earn skill in their occupations. Highly skilled workers produce more, work faster, serve customers befter and are all-around better at what they do. The longer they work in a job, the more skill they develop. More intelligent workers become skilled more quickly, and can achieve a higher overall skill level. Also, only the more intelligent workers can master the intricacies of high school and college. Also, some citizens have great courage and some have great leadership. The courageous ones tend to be troublemakers - they're the first to protest and might be the first to start or join an uprising against you.

The natural leaders will often become faction leaders- if you can make them love you, your job will be much easier. If not, there are always edicts such as Arrest, Bribe, and, well, Eliminate. Pay special care if you spot an individual who is exceptionally courageous AND an exceptional leader- such an individual, if unhappy, is almost certain to cause trouble.

Thoughts

Do you want to see what your subjects are thinking about? You can, but don't be fooled -- this is not merely entertainment. Tropicans will let you know their most important concerns and issues this way. This can be very nice to know, especially with the faction leaders.

TOURISTS

You may be able to lure foreign tourists to your island to spend their hard currency on your sunny shores.

Tourists do not hold jobs on your island, do not have families (other than spouses), and do not hold political views. You allow them on your island for one sole purpose- to make you money. This is one thing they do well, too. Tourism is a very profitable industry. It is also an industry that requires a lot of capital to get started. Tourists will not come to Tropico without a hotel to stay at and will not think much of your island unless you have sites to visit. Tourists can find their way to your island either by yacht or plane. After arriving, they will walk to a hotel to check in, then begin roving around and enjoying the sites until they are tired enough to return to the hotel for rest. Tourists will only stay for a limited time - then they will return to the dock or airport and head out, opening their hotel room for the next tourist.

Overview

Like your islanders, tourists have a birthplace, job (tourist) and age. That is where the similarity stops. After Age, the next listing is Max Spending. Some tourists are thrifty and will spend little on a given attraction - others will spend as much as you might care to charge (max of \$50). If an attraction costs more than a tourist's maximum spending, they will not visit it. Therefore, it is best to attract tourists with the most to spend. In general, wealthier tourists stay at more expensive and higher quality hotels. Building an airport helps you attract a wealthy crowd.

Please note - the high-class tourists have more money to spend, but expect a higher grade of service in return. You can either pay less and cater to the low-class tourists or use more capital and build premium attractions in order to draw the rich, snooty high-class tourists. It's your call,

Also note the Tourism Rating. If tourists leave with a high tourism rating, they will talk to their friends' back home with much more glowing tales of island adventures and secret moonlit beach affairs. In return, you will get more tourists coming to your island and lots more cash.

Tourism Rating

The overall Tourism Rating mentioned above is broken down into its components in this tab.

These components consist of Hotel, Attractions, Crime Safety and Environment. Hotel and

Attractions are average ratings of the hotel in which the tourist stayed and attractions the
tourist has visited. Crime Safety is based on the safety of the areas the tourist has experienced
(remember - a well-staffed police station keeps crime down). Environment is based on a wide
variety of factors, including pollution levels and the natural beauty of the tourist area (i.e. don't
put a fancy tourist hotel next to your main shantytown). Any ugly buildings within eyesight of
the tourist area hurt tourism. Consider building your tourist area on the other side of a hill from
your uglier buildings (factories, power plants and shantytowns).

Attractions visited

This panel shows the attractions already visited by this tourist, along with a satisfaction score which the tourist gave in that location. Tourists will visit both tourist-only attractions (i.e. spa, beach site), and general entertainment buildings that locals might also visit (pub, casino, sports complex).

Most important to tourism rating is the quality of service at a facility. More expensive attractions tend to have the highest quality rating. Also, more skilled workers raise the quality rating. Finally, many attractions give you building choices that may have an impact on the quality rating.

A tourist's rating of an attraction is also affected by how much the tourist likes that type of activity, generally. A tourist who enjoys gambling but not drinking will score a casino higher than normal and a pub lower than normal. The tourist will also rate an attraction lower if he or she is visiting the site again on the same trip due to a lack of options.

Current Attractions and Housing

Here you find the pictures of the hotel and attraction the tourist is currently enjoying. You can use these pictures to select and navigate to either building. Beneath the Hotel window, the nightly rate and overall quality of the hotel are displayed.

Preferred Attractions

Tourists have personal preferences as to what's fun and what's boring. Those preferences are shown here. The activities are listed, each with a meter showing how much the tourist likes it.

Thoughts

Each tourist's thoughts are revealed to you, providing you with a list of comments about Tropico's tourist attractions. While many are amusing, some provide insight into how you can improve your tourist trade.

CHAPTER SIX

BUILDINGS

You will spend much of your rule building. To build well requires understanding of the complexities and vagaries of building construction and administration.

TYPES OF BUILDINGS

Buildings serve a variety of functions on Tropico. When you enter Building Mode (see chapter 4), you will be presented with a set of subgroup tabs arranged by building type/function.

Housing

Every inhabitant of Tropico must have a place to live. If you do not build one for them, they will build their own in the form of a shack. Building housing for your citizens has three basic benefits. It makes your people happier, it provides a means of income for the government, and it lets you set up housing near work locations so that workers do not have to walk as far.

Farming and Mining

Buildings in the Farming and Mining subgroup provide a base level of income and food production. Farms allow you to grow food crops or cash crops. Ranches require a lot of land for grazing, but can be quite lucrative. Fisherman's wharves allow you to harvest food from the sea. Without a food processor, fish are not ideal for export, but they are a great local food source. Logging camps, if located in a thick forest, are steady income producers, if perhaps not ideal for the environment. If you have a mineral deposit nearby, they too can be lucrative.

Industry

Industry buildings refine products brought to them from a farm, mine, or logging camp. The refined or manufactured goods are worth much more when exporting. The Industry buildings available are the Lumber Mill (refines logs into lumber), Cigar Factory (refines tobacco into cigars), Jewellery Factory (refines gold into jewellery), Rum Distillery (refines sugar into rum) and Cannery (refines fish, pineapples and coffee into canned goods).

Tourism

The Tourism section contains two subgroups, Tourist Attractions (where tourists pay us to be amused) and Tourist Accommodations (where tourists pay us to sleep). These buildings are generally very profitable. You may also have an archaeological site on the island that can be developed into a tourist attraction.

Entertainment

Everyone likes to be entertained, and most are willing to pay (and make you money) in order to obtain that entertainment. All buildings in this group can be used by locals OR tourists.

Infrastructure

Certain buildings are required for the building and maintenance of the rest for the island. Roads allow faster walking and goods hauling. Docks allow the arrival of freighters to carry your products to market, and yachts bringing tourists. Banks can be used to lower the costs of other buildings, or they can be used for El Presidenté's personal Swiss Banking needs. Airports bring in plenty of the wealthiest tourists. Construction offices allow you to hire extra labourers, to build everything else faster. Teamster's offices allow you to hire extra teamsters, to haul your goods to factories and docks. Electric power plants allow you to use more advanced buildings, which require electricity. Electric substations extend the power grid to remote corners of your island.

Infrastructure also allows you to buildoze buildings and shacks. Select the buildoze panel, showing a pile of rubble, then click on a building in the main window. The selected building will become a bright red and construction workers will come by to tear the structure down.

Government

For the government (meaning you) to exert maximum control over the population, these buildings must exist. Guard posts allow you to repress your people and fight rebels. Armouries allow the use of generals, for control of large numbers of soldiers. Police stations fight crime. Prisons allow you to arrest your opponents. An immigration office gives you more control over the amount and types of immigrants you welcome to Tropican shores. A foreign ministry allows improved relations with the U.S. and Russia. Newspapers, TV stations, and radio stations can be used for profit, to enhance the liberty of the people, or to broadcast government propaganda.

Human Services

Many buildings are used to provide non-entertainment services for the welfare of the citizens. Clinics and Hospitals provide health care. Churches and Cathedrals provide religious services. A marketplace allows food distribution closer to where your people live (especially useful if your farms are far from your population centres. High Schools and College provide education. Note that the willingness of your people to aftend High School or College depends entirely on the availability and quality of jobs that require education. If you build a high school, but have no jobs requiring a high school education, you will affract no students.

Landscaping

The final subgroup tab, Landscape, is used for the beautification of your city. Since people like living in pretty environments, these objects will have a positive impact on your peoples' happiness (and their environment rating). The items include rocks, small plants, flowerbeds, trees, bushes, fountains, and statues, and they come in a variety of sizes and prices. Note that some of the plants here are natural, and will be planted as smaller saplings and go through a normal plant life cycle, while others are ornamental and planted at full size and do not age.

CONSTRUCTION

Building Placement

To construct a building, enter Building Mode, select a structure, position your cursor on the map so that the building lights up green, and click to place. If the building stays red and you cannot position it so that it turns green, it is likely this means:

- 1) You don't have enough money or some other requirement for the building check the Circle Window for any requirements listed in red.
- 2) The location in which you're trying to place the building is invalid. Usually this is because the building is too close to existing buildings. It can be especially tricky to place buildings in hilly areas, as the need to level the ground to place your new building often conflicts with the level ground on which other buildings are placed. Buildings may have to be spaced more widely apart in hilly areas.

Location considerations

Some buildings have special location considerations that will be important in determining where you place them, such as mineral density, agricultural value or crime. When this is the case, an Eye icon will appear at the bottom of the Circle Window. When the eye is opened, the ground in the Main Window will become coloured to show the rating (using the same colouring scheme as used in Info Mode for the given information type). If you're not sure what overlay is being shown, move the mouse over the eye for hover help. Sometimes the colours can be a distraction - click on the eye to toggle it closed, which turns off the colours.

Construction Management

Once you have placed the building, a yellow ghost version of the building will appear on the construction site. The building must be built by labourers- it has no effect until it is fully completed. Over time, labourers will clear any trees, level the ground, and construct the building. The yellow building will become solid as it is built and finally becomes full colour and open for business when it is finished.

Labourers

The labourers are dispatched from your construction office. To speed up construction, make sure your construction office is fully staffed, and consider building additional construction offices as soon as possible.

Build priority

If you have multiple buildings under construction, the labourers will typically work on the one closest to their office first. To change their priorities, click on an uncompleted building. You'll see a set of green arrows indicating construction priority - make one building high priority and another low priority.

Cancelling construction

Should you change your mind while the building is under construction, a red X button in the bottom left corner of the building's information panel can be used to cancel construction and regain part of your investment, based on how much of the building has been built. If no construction has begun, you'll get all your money back,

Construction Considerations

A wise leader must weigh many considerations when deciding on a new location to be used as a construction site for a facility. We recommend the application of the following guidelines in site location. "Flat sites are better." The slope of the land in a site is important to whether a building should be developed there. Labourers will attempt to level the ground in order to create a proper plot of land on which to lay a foundation. This causes a delay in construction, adding time to the overall project. A flat site will allow for faster construction. Similarly, in a few cases the grade of the land coupled with already present neighbouring buildings may create a location inaccessible to some buildings. Attempting to place a smaller building on the site should meet with success. Finally, once constructed, a building must be accessible. Citizens forced to traverse extreme slopes will not be able to reach buildings as quickly.

"Lots of trees mean more time to build." The labourers must take time to chop down trees on a plot of land in order to clear it before construction. As with grade levelling, this process takes time, and sites without trees allow for much faster construction. As an extra note, trees near farms and ranches will not be automatically removed during construction (only the trees on the actual building site). The farmers will chop those trees down when they have free time, but not otherwise. The presence of trees in the fields and pastures will create a detrimental affect on the efficiency of the production at those farms and ranches. This guideline should of course be ignored in the placement decision regarding logging camps.

"Long walks mean less efficient workers." As citizens must walk from location to location, a compact and well-planned city layout will create much more efficient traffic flow. If a city is spread out, workers will have to walk farther, thereby depleting their stores of energy more rapidly and necessitating an earlier departure time from work.

"Take into account building effects." Many buildings, such as the electric power plant, police station, and guard tower, radiate effects on the world around them (electrical availability, crime control, and government control respectively). Be sure you take into account how the new building will affect an area, as well as the affect other buildings may have upon the new structure.

"Agricultural Value determines crop and livestock success." (farms and ranches only) As agriculture is highly dependent on the quality of the soil, we recommend determining the ability of the land to support the types of crops and livestock you wish to use before the creation of a building involved in the production of said products. This information (for overall crop conditions, as well as individual crops and livestock) can be gathered in the Info Mode, under Resources and Environment: Crop Conditions.

"Look for electricity." Many buildings require electricity for operation. Similarly, some upgrades to non-electrified buildings require electricity. Make sure these buildings fall within the range of an electric power plant or substation.

BUILDING ADMINISTRATION

After construction is completed, the Presidenté must accept the duty of administration of that building. This may at first appear easy since a selected building's information panel in the Central Control Panel does not contain any tab buttons. All information for a building is contained on a single panel. However, this panel includes a variety of controls, and the amount of control changes from building to building.

Basic Information

When any building is selected, a square appears on the left of the Central Control Panel, listing information important to that facility. This can include the name of the building, profitability, megawatt usage, and amount of products in the output store, among other information. While a few structures, such as the Electric Substation, only have this basic information panel, the vast majority has at least one of the following control elements.

Staff Controls

Most buildings have staff employed there. This is displayed by a row of small figures at the bottom of the building control panel. When a position is empty, the figure appears as a grey silhouette. When filled, the figure appears as a small version of the employee. This usually takes the form of the type of employee used as staff at the building (i.e. doctors at the clinic) but will sometimes briefly show up as the form of the person accepting a job before they have arrived at the building. For example, a farmer who changes careers to become a teamster will appear in the teamster office panel as a farmer until he actually arrives at the office.

Selecting/Navigating

As your cursor moves over a filled position, the name of the employee will appear in the Info Bar. To select a person employed at a building, click on the image from the row of employees. The Central Control Panel will change to show the person's information, and the Circle Window will show a moving shot of that citizen.

Firing

To fire an employee, Shift-click on the figure in the staff panel. That position will then be available, though the fired individual is excluded from re-applying for the same job for two years.

Limiting Staff Positions

Clicking on an unfilled, grey silhouette causes a red X to appear over the silhouette and all following silhouettes. Those positions are now unavailable. Clicking on an unavailable position will free up any preceding unavailable positions. Use this ability for some of the buildings that can employ a large number of workers - initially you may not need as many workers at the building as it can accommodate. For instance, a teamster's office can employ up to 8 teamsters, but for the first couple years you will likely need no more than 3.

Wages

A grid of coins to the right of the employee figures shows how much the employees at that facility are being paid. You may change this salary by selecting another coin in the grid, filling up or emptying the salary to that point. The Info Bar will tell you what level a coin represents as your cursor passes over it. The more you pay for a given position, the more likely you are to quickly attract workers to fill that position. Well-paid workers are also happier.

Employee Education Level

If a facility requires employees to be high school or college educated, there will be a mortarboard icon to the left of the silhouettes. A blue mortarboard icon represents high school education, and a green mortarboard represents a college education.

If you do not currently have any properly educated citizens capable of working at the building, a simple click on the mortarboard icon will bring up an approval form for bringing in a qualified employee from off the island. If you grant approval, you will be charged a fee and the qualified person will soon arrive at the dock. While useful early on, over time, this grows expensive, and you'll want to consider building a high school and, eventually, a college.

Residency Controls

Housing and tourist lodging buildings show the adults currently living there. As in the Staff section, this is displayed by a row of small figures, now at the top of the building control panel. When a room is empty, the figure appears as a grey silhouette. When occupied, the figure appears as a small version of the resident or guest. Only adults are displayed here. Minor children live with their parents, but are not shown here.

Unlike the Staff section, you cannot directly limit the rooms available. The number of employees determines room availability. A half-staffed motel, for example, can only fill half its rooms.

Evicting

To evict a resident or guest, Shift-click on the figure in the occupancy panel. That room will then become available. Evicting one person in a family evicts that entire family. You can also quickly empty a building by raising the rents high enough.

Special note

Shack residents cannot be evicted, although you can bulldoze occupied shacks. Shacks left unoccupied for a while tend to collapse (they are not sturdily constructed).

Rent and Nightly Fees

Rent and Nightly Fees are set by the grid of coins to the right of the occupancy silhouettes. This works in the same manner as wages, described above, with one exception. The Rent/Fee section provides a red X'd coin at the bottom left corner, used to set the charge to zero. This allows people to stay free

Service Fees

Service Fees apply to tourist attractions and entertainment buildings. However, citizens and tourists absolutely cannot be expelled from a service facility.

Building Upgrades

Quite a few buildings can be upgraded. When this is the case, the upgrade window(s) will be set in the top of the building control panel. They will be dimmed out prior to upgrading, with a hammer button in the corner of each panel. If you move your cursor over the panel, a detailed description of the benefits will appear in the Info Bar, along with the cost of upgrade. To purchase an upgrade, click on the hammer button. A window prompt will pop up, letting you know whether you may purchase the upgrade at that time. Accepting the upgrade will cause the new additions to appear on the building. Upgrades are built immediately, and do not need labourers. Some upgrades require electricity prior to being built. The Info Bar will notify you of this.

Pop-Up Building Options

Most buildings have a set of extra options used to set crop type, service quality, work atmosphere, fuel type, or other similar settings. When this is the case, the Pop-Up Options window will sit beneath the Staff and/or Occupancy panels. The current setting will already be displayed, with an arrow sitting on the right side. Clicking on the arrow or the selected option will cause a list of options to pop up. As your cursor passes over an option, a detailed explanation of the resulting affects will appear in the Info Bar.

Tourist Off-Shore Accounts (Bank only)

This control is only available to the bank while the Tourist OffShore Banking option is active. A new panel containing a grid of check icons will appear above the Staff Control panel. Each check icon represents one tourist's offshore account, and the accounts make money for the Tropican economy.

Livestock

The cattle and goat ranches display the livestock in what should by now be a familiar manner. The possible cattle or goats are shown as greyed-out livestock silhouettes. As the cattle and goats are raised and produce more offspring, the silhouettes will fill in to display the population. The Info Bar provides the name as the cursor moves over the livestock, and you may select that animal by clicking on the filled silhouette.

CHAPTER SEVEN ECONOMICS

"I get so tired listening to one million dollars here, one million dollars there; it's so petty." -Imelda Marcos

Tropico is a small island and must purchase most of what it needs from the outside world, using hard currency. We have but a limited number of ways of raising the hard currency our economy needs:

- 1) Exports (corn, bauxite, lumber, cigars, etc.)
- 2) Tourism
- 3) Foreign aid
- 4) Rents and fees charged against your people.

EXPORTS

Initially, the bulk of our revenues will come from exporting the products of our island. We can start off with agricultural exports and soon add other base resource exports, such as meats, minerals and logs. Over time, we can develop some local industries, which will allow us to turn these basic resources into much more lucrative manufactured goods (such as making expensive cigars from our local tobacco).

Production

Early on, you will have to rely heavily on resource harvesting, including farming, mining, logging, ranching and fishing. Once you have built the basic structure (i.e. a farm, etc.), workers at that structure will work on their own, doing their best to maximise production. Farmers will select the best nearby land, and will clear trees as needed. Miners will work the richest deposits, Loggers will cut only full grown trees, starting with the closest. Fishermen will fish deep waters rich in fish.

Hauling

Over time, the gathered resources will pile up. If you have enough teamsters working, and the building isn't too distant from the teamster's office, a teamster will walk over, and carry a load of resources to the next destination. If teamsters are unavailable, eventually the farmers, miners, etc., will stop their work and haul the goods themselves, but they are much less efficient than teamsters.

Hauling Destinations

For the most part, resources will be hauled to the nearest dock, where they will pile up in a queue. Eventually, a freighter will show up, and your dockworkers will haul the goods to the freighter. Then, and only then, will you be paid for the resources.

You don't get any money until the goods are loaded onto the freighter, so it can take a long time between when a crop is first planted and when the revenue shows up in your coffers - so spend carefully. Be careful with your spending.

There are a few times when resources are not hauled to docks. If you have a factory that uses the resource in question, the resources will typically be hauled to the factory (unless the factory has an excessively high input queue).

Food Hauling

Food also gets special handling. Most of the time, your people will pick up their necessary food supplies directly from the nearest farm, ranch, or fisherman's wharf. Often, a farm that sits especially close to your population centre will see most of its food consumed by the populace, rather than hauled off and sold. Keep in mind that not everything grown at a farm can be used as a food source - tobacco, sugar, and coffee are cash crops only.

A special building, the marketplace, allows somewhat more controlled food supplies. A marketplace is not built to make a profit - it distributes food for free, just as farms and other buildings do. However, it can serve as a depot and distribution centre for food.

Build one in the centre of town, and your people won't have to walk as far for food; if your infrastructure is running smoothly, there should always be a supply of food readily available there (as opposed to farms, which are seasonal, and often have nothing in their output queues.) If a marketplace exists (and has a worker), teamsters will always try to ensure that it has an adequate food supply.

Industry

The prices for manufactured goods are typically two to three times higher than the prices of the raw resources used to make them. At some point, it would be wise to build a factory or two to capture more hard currency for our products. Once you have built a factory, teamsters will haul goods there (assuming you are producing the necessary raw goods).

One unit of a raw resource is converted to one unit of finished manufactured goods. The more workers you have at the factory, and the more skilled your workers are, the faster the goods will be converted.

A word of caution, all factories employ factory workers, a position that demands a high school education. While it is possible to hire some high school educated workers from overseas, this quickly grows expensive. Consider building a high school before you build your first factory.

The available factories are:

- Cannery Cans fish, pineapples, or coffee, for higher export prices.
- Lumber Mill Converts raw logs into finished lumber.
- Jewellery Factory Converts gold into jewellery.
- . Rum Distillery Converts sugar into rum.
- Cigar Factory Converts tobacco into cigars.
- Furniture Factory Converts lumber into furniture

TOURISM

Tourism can be the most lucrative industry on the island, and for the most part, you don't even need a particularly educated population. What you will need is a lot of capital and a lot of labourers to build the infrastructure, plus an attractive corner of your island, with a nice beach, and relatively unspoiled by pollution and crime.

As soon as you have some form of hotel for tourists to stay at, they will start finding ways to come to the shores of your island paradise to spend time (and money) having fun in the sun. Tourism is a very lucrative business, but not one without its problems.

Tourists

Tourists know what they like. They will rate your island and its attractions. Those ratings will determine how many and what kind of new tourists vacation in Tropico. For more information on this process, see Chapter 5: People. Tourists have varying levels of wealth, and the better you develop your tourist industry, the more likely it is that you will attract wealthier tourists. In general, better hotels attract wealthier tourists, but there are other factors that affect this as well.

Cheap tourists

The poor slobs who stay at the cheap hotels are much easier to please but don't have as much money to spend. Before you write them off, consider that the lower standards mean that you can attract large crowds of this class of tourist without nearly as much investment or maintenance costs.

Wealthy tourists

These tourists stay at luxury hotels and have gobs of Yanqui dollars to pour into your economy. They do, however, demand a much higher standard. The area immediately around the hotel will need to have very low crime, low pollution, an absence of any unattractive shacks and other detritus of daily Tropican life, and a wide variety of upscale tourist attractions to draw the cocktail crowd. If you don't meet that standard, they and their cash will go elsewhere. If you can afford to treat them to a little tropical heaven, it will be well worth it.

How tourists arrive

Tourists can arrive by yacht if your ports are set to allow them in. This allows entry that doesn't cost you any investment. The other option is to build an airport. The airport is a big investment of both money and space, but has three advantages. First, it draws wealthier tourists.

Second, you get to make money off the tickets. Finally, you can fly the tourists into the middle of the island, away from the hustle and bustle of a dirty city or industrial dock, and have them walk immediately to a nearby hotel.

FOREIGN AID

Wealthier nations are often inclined to simply give money to Tropico in the form of foreign aid. Sometimes, this is driven by their humanitarian natures. Most often, it is rather more coldly calculated - a major power will give money to us only if we maintain good relations with them. Often, it is worth your time and money to improve relations (through edicts, through the foreign ministry, or by making the capitalist or communist factions happy). A small investment in foreign relations will often yield a big payoff in foreign aid. Moreover, as Tropico's population grows, aid grants will tend to grow as well. If we should achieve a population of 500 or more, foreign aid can amount to vast sums of money. For more information, see Chapter 8 - Politics.

RENTS AND FEES

All government-built residences and entertainment facilities have the ability to charge a fee. Whether you charge this fee, and how much, is completely up to you. Remember, though, that your populace can only pay for what they can afford. A family will spend no more than one-third of it's monthly income on rent, and an individual will spend no more than his or her monthly salary on entertainment (salaries are pooled for rent, but not for entertainment). When your economy is doing well, you may even feel so benevolent as to provide free housing and entertainment. Details on fee and rent setting can be found in Chapter 6: Buildings.

EXPENSES

In order to keep the clockwork of your island ticking, you will constantly have to spend a large amount of your government's treasury. A short list of expenses includes:

Employee wages

People don't work for free. The export of cigars, for example, is still dependent on the farmers who raise the tobacco, the factory workers who roll the cigars, the teamsters who move the cigars to the dock and the dock workers who load the freighters. All of these workers demand a salary. The more educated a worker is, the higher the salary he or she will expect. If salaries are low all over your island, your people will grow unhappy, and many of your most skilled workers will emigrate away.

Building Construction

All buildings cost money, and some of them are downright expensive. The same goes for the upgrades you can purchase for a few of the buildings. But without this initial investment, you can't make more money.

Building Maintenance

All buildings, even ones without a staff or income potential, cost a monthly fee to maintain. Some buildings have a set maintenance cost, while others give you some control through the different settings in the Building Options available when the building is selected. Edicts or the characteristics of your personal profile can also sometimes influence maintenance fees.

Edicts and special actions

Almost all edicts cost money to issue, and a few cost money to keep in place. Like buildings, if you pick your edicts wisely, the benefits will easily make the cost worthwhile. Likewise, some special actions such as attracting educated workers will cost money as well.

SWISS BANK ACCOUNTS

There are two principal means of ensuring a fat Swiss bank account.

First, you may issue the edict 'El Presidenté's Special Building Permit' - which siphons off a portion of all construction costs to your numbered account. This can be done very early in your regime.

A more lucrative second option is the use of your own bank on Tropico to transfer money to Switzerland. You'll probably want to wait until your economy is in full swing, as you'll need college-educated bankers (expensive to train and employ), the bank itself (expensive to build), and free cash in your treasury to launder. Once you have got the money to develop this option, though, all you have to do is choose the 'Presidential Slush Fund' option at the bank, and soon you'll be watching you Swiss account grow nicely (to the detriment of Tropico's national treasury). This option will also increase the cost to produce every buildings by 10%.

CHAPTER EIGHT: POLITICS

Political power grows from the barrel of a gun. - Chairman Mao Zedong

You will face the individual views of the people, the unified views of the factions, armed rebels hiding in the forests and the often-meddlesome pressures of foreign powers. In response, you can exert control over them through buildings and edicts. You will have to face elections. You will face violent take-overs. At best, you will have some people constantly upset with you. At worst, you will find yourself stripped of your title, your power, and even your homeland. The best manner of keeping things going smoothly is to keep your people happy. Failing that, avoid free elections (unhappy voters will vote against you), and avoid uprisings by keeping a strong military (and don't forget to keep the military happy).

A large part of a person's happiness is determined by their housing and job - but those elements are discussed elsewhere in this guidebook.

However, the peoples' respect for you is one of the most important components of happiness, and is almost entirely determined by politics - specifically, by the factions which people ally with, and your relations with those factions.

INTERNAL POLITICS (FACTIONS)

People associate with at least one faction on your island, and sometimes several. The factions are simply large blocs of people with common interests.

The Factions

Capitalists

Typically one of the smaller factions, capitalists are nonetheless quite important. Your relations with the U.S. are determined in large measure based on how your local capitalists view you. The capitalists look for wealth and prosperity, particularly for the favoured elite. They have nothing against social programs for the poor, but frankly, they just don't care whether the poor are well treated or not. Make sure all your educated citizens have good housing and adequate entertainment. Pay your elite well, make sure the economy grows nicely, and also make sure your economy develops high profit sectors such as industry and tourism.

Communists

On a relatively underdeveloped island such as Tropico, with large numbers of uneducated peasants, the promise of communism has wide appeal. Look for the communists to be one of the largest factions. Your relationship with the communists also largely determines your relationship with Russia. The communists don't like income disparity - if you pay your elite much more than your common workers, they will be upset. They also dislike unemployment, and want to see all workers living in at least decent housing (i.e. anything but shacks).

Intellectuals

The intellectuals are typically a smaller faction, but if you upset them, you risk seeing some of your brightest, best-trained workers emigrate off of Tropico. Intellectuals want high liberty on your island - a free democracy and minimal military thuggery. They also want a high school and college as soon as the island is populated enough to support them, and they like to see a relatively high average education level for all citizens.

Religious

A large portion of your population holds deep religious beliefs. They want to see a church built quickly, and a cathedral reasonably soon. This faction keys on the average religion quality on the island. Many of the more morally ambiguous character traits and edicts displease this faction.

Militarists

The militarists are a mid-sized faction, but since these folks have most of the firepower on the island, heed them well. Pay your soldiers well and have an army that grows nicely along with the rest of your island. Add an armoury and a general when feasible, and you will have a happy militarist faction.

Environmentalists

Presidenté, hard as it may be to believe, there are a few among your citizens who believe that your islands trees and jungles should stay intact, rather than being cut down and sold to lumber mills. Strangely, they also think the air looks and smells nicer when you don't have smoke-stacks belching pollution across your entire island. Keep your environment clean, and you will please this group.

Faction Leaders

Each faction has a designated leader (in the almanac, click on Politics - View Factions - Communists to see the local communist leader.) This leader's personal happiness has a significant impact on that faction's attitudes towards you. Late in your rule, when each of the 6 faction leaders may influence hundreds of supporters each, pay special care to these leaders - make sure they have good jobs and houses, bribe them if necessary, and generally make them as happy as possible.

Rebels

If your citizens become too upset, they have the option to join the rebellion. These traitors slink off to the woods, put on their camouflage pants and red berets, and disappear. After sneaking off, the rebels are invisible until they come close to a building or soldier. The other rebels will arm the new recruits with rifles. As the rebels grow in strength, they will launch attacks on outlying structures on your island. As quickly as they have destroyed a building, they fade back into the woods.

But the real danger is if the rebels should become so strong that they can boldly march into town and attack your palace. If they should win such a battle, you will have to make a rapid exit from Tropico. To avoid this, keep your people happy and hold free elections, so that they feel no need to become rebels. If that fails, have plenty of soldiers to defend the island.

If your society can improve and meet the requests of the rebels, it is possible to convince the rebels to rejoin society. It won't be easy, but if your island's overall happiness has significantly improved, some rebels may lay down their arms, especially if you issue the Amnesty edict. The courage of the rebels (and happiness of the soldiers) is to a large degree determined by the ratio of rebels to soldiers on your island.

ELECTIONS

"The best argument against democracy is a five minute talk with the average voter."

-Winston Churchill

Your populace will demand elections approximately every five to nine years. How strongly they demand the elections and how you handle them will be determined by their expectation of democracy. Imagine the dismay in a country such as the United States, with a democratic tradition going back to the 18th century, if the president there cancelled elections - there would be immediate riots. With less tradition of democracy here on Tropico, you have more flexibility - and the lower the expectations, the less the reaction will be if elections are cancelled or perhaps, are less than fully honest.

When the time comes to hold an election, the people will let you know by way of an official letter, which you are expected to respond to with a refusal or acceptance of the proposed election. There is another option, though- if you feel the population is especially happy at a point in time, you can call a special election (via the 'Special Election' edict), which, if you win, will reset the clock, so that the people won't demand another election for many years. Either way, once the call is put out for an election, it follows the same pattern of operation.

Opposing Candidates

When an election is ordered, you are informed of your opposing candidate. The candidate will typically be a strong leader and one of the most ambitious of your detractors. As your population grows, the chance of having a particularly strong opponent increases. The main window automatically centres on and follows the opponent.

The Voters Decide

Voters make their own decision for or against you. If they are happy overall, they're more inclined to vote for you. If your opponent is a strong leader, or is of the same faction as the voter, they might lean towards your opponent. For the first decade or so of your regime, the voters are inclined to cut you extra slack, and will lean towards voting for you, even if they are not particularly happy.

Estimated Support Chart

Until the election takes place, the Circle Window will display a chart showing the estimated opinions of your people. The green side of the chart displays the number of people expected to vote for you, and the red side against you. Lines at the outer edges represent strong supporters or detractors, while the centre of the graph shows people who only mildly support a candidate. The graph will change each month to reflect the current polls, and may at times change drastically. It is important to remember that this graph shows only the expected voter performance, and the final vote may be different.

Deadline

After you are notified of your running mate, you have one year in which to prepare for Election Day. You may carry on with what you were doing if you are sure of yourself. If not, you can try enacting new edicts, raising pay, making bribes or any other actions in the hopes of influencing the voters.

Fair or Foul

One month before the election, you have a choice to make. Your advisors will present you with a letter explaining the expected election results and the Estimated Support Chart will appear in the Circle Window. They then ask whether you wish to have a fair election or a somewhat "biased" one. If you choose a fair election, voting day will carry on as usual and your future will be in the hands of the people. If you choose for the shadier route and rig the election, your chances of victory increase greatly (though even a rigged election may not be successful if there is massive resentment of you). Unfortunately, your people generally have some knowledge of an unfair election, and the more fraud that is necessary, the greater the scorn from the people, especially the intellectual faction.

If You Fear You Will Lose

What if you accept the proposal for election, but then change your mind before the day of election? Issue the Martial Law edict. Martial Law stops an upcoming election from taking place unless you are required to have free elections.

Another alternative is to eliminate your opponent, put him behind bars, or declare him a heretic. When any of these acts is successful against your opponent, the voters feel intimidated, especially those with average or less Courage and Intelligence. They are more likely to vote for you now. This should swing the Estimated Support Chart more in your favour, although the people will not respect you as much.

And the Winner Is

One year after the election proclamation was issued, Election Day occurs. If you win (by fair means or not) you will be told so, and life will carry one. If you lose, you will find yourself on a lonely rowboat, with a view of the fading island in the background. You have lost your chance at greatness.

FOREIGN POLITICS

The U.S. and Russia will be looking over your shoulder, often giving support or opposition to your policies. Please them by winning the favour of the local capitalists or communists, respectively. The U.S. also likes to see free elections in Tropico - Russia is not so particular.

Foreign Military Bases

If your relations with one of the major powers are especially good, you may form a military alliance with them (through the Alliance edict). That power will immediately construct a military base on your island (they do this on their own - you have no control over its location). In return for this, the power will pay you an annual rental fee, and the presence of its soldiers on your soil prevents the opposite power from invading. However, the power with the base on your island also seeks to protect its base, and is more inclined to invade if relations start to go sour.

Be warned that if a foreign military base is constructed, your new ally will at times makesome demands of you. If you fail to comply, you will receive less rent from the superpower.

Foreign Gunboat Presence

If the U.S. or Russia is disturbed enough by your government policies, they have the option to send gunboats to the waters off your shores (Russia will only do this if it already has a military base on Tropico). You will see the gunboats patrolling the area and will get a message alerting you to that foreign power's distress with your administration. If you fail to improve your policies and anger the world power enough, they will launch an attack on your shores. Presidenté, as mighty as you are, you simply cannot stand up to an invasion by the U.S. or Russia, and such an invasion will cause an immediate end to your regime and a hasty exile for you.

UPRISINGS, COUPS, AND REBELLIONS

"You can make a throne of bayonets, but you can't sit on it for long." -Boris Yelisin

Have you been able to keep your people under control? If not, your rule will eventually come down to one result- violent opposition. You have to keep up with all sides, for this violence could come from the people, the military, or armed rebels.

Protest

The first sign of trouble from your citizenry is usually individual street protests. Particularly angry citizens will run around the streets, shaking their fists in anger, and trying to stir up a reaction from their fellow Tropicans. Be careful, the protest disease spreads quickly - protesters can cause nearby citizens who were only mildly upset to grow angry as well, and join in the protests. Sometimes, this can lead to a full-fledged uprising.

Uprisings

If enough people are angry, your people may stage a sudden uprising. This is resolved fairly quickly. All adults make up their minds to join the uprising, actively oppose it, or simply to run and hide until it's over. Supporters will wave a flag over their heads to show their loyalty to the government, while opponents will have a burning flag overhead. Your supporters and opponents will converge on your palace. Typically they will initially fight each other, and if your opponents beat off most of your supporters, they will then attack the palace. If the palace can be sufficiently damaged, you will have no choice but to flee Tropico forever. The odds will be against the civilians, but enough of them might be able to overtake your guards and destroy the palace. If not, you will still lose a large portion of your labour force - Uprisings are to be avoided if possible.

Coup d'Etat

Yes, your own military could turn on you. It's hard to protect yourself from your own military forces, so this is one consequence you want to avoid. You won't be left defenceless; in a coup, the military will split into two groups, those who support you and those who want you out of power. The two sides will fight, and you'll watch as the fate of your regime is decided.

Rebellion

If the rebels hiding in the forests become brave and numerous enough, they will come pouring out of the trees and run to the palace, shooting as they come. When they reach the palace, they will confront your own military. A full-scale battle will break out as the rebels in their red bereis try to send you packing. Some of your less loyal soldiers may choose to run away.

Coward's!!!

Prevention

Presidenté, please note that most of these citizen actions can be curtailed if you have a strong military that creates a strong sense of government control. Indeed, you can see the overall level of government control in the Info Mode, as one available overlay. Even an angry citizen is unlikely to act if there are armed government soldiers on every street corner. This will also dissuade citizens from becoming rebels, and will help fight off such rebels who already exist.

However, the one faction that still threatens a heavily defended Presidenté is the army itself. A coup d'état remains a threat, indeed it may become a bigger threat. Make sure your soldiers are well paid and generally happy.

CHAPTER NINE

STRATEGIES

Here are a few suggestions to help you rule more effectively.

Character traits

Choose your character traits wisely. Some produce relatively immediate payoffs (a free building, like the foreign ministry from the diplomatic trait, or annual stipends, if you're 'Installed By The CIA'). Others produce economic benefits much further down the road (the extra rum revenue that a 'Booze Baron' gets is useless for some time, as rum distilleries are difficult to build - but later, this is extremely lucrative). Many have political impacts that may save your bacon as your population grows restless. If you plan on building a tourist industry, consider the 'Green Thumb' trait - the lower pollution is a nice bonus for tourism.

Making money

Early on, your priority should be making money. Convert perhaps two of your farms to lucrative cash crops (tobacco, sugar, coffee, perhaps pineapples). Spend some of your starting money on one or two more cash generating enterprises. Choose a mine if there are good nearby mineral deposits, a logging camp if there are dense trees nearby, or perhaps a ranch if there is a large cleared area you don't plan to use for anything else (beware, though, it takes a while to build up the good sized herd necessary for a profitable ranch)

Second construction office

You'll want to build a second construction office relatively early to allow more labourers and faster building. Conversely, for the first couple years, you won't have any goods to move around or ship out, so cut down on your number of teamsters and dockworkers (leave at least one of each, though). After a couple years, start gradually increasing the worker count at these buildings.

Basic social services

Once you've got a steady stream of revenue, you'll want to rapidly put in place at least the basic social services - some decent housing, a church, a pub, and, when you can afford it, a health clinic. Consider building a high school to start training your workers.

Increase your income

Start increasing your income further by building a factory or two, or by starting a nascent tourism industry. With tourism, don't aim too high, too early. Start with a cheap hotel and a couple of cheap attractions (beach sites are great for starters). Over time, re-invest the profits to allow nicer tourist enclaves, and don't build eyesores within sight of the tourist areas.

Clean elections

If possible, try to have fair and free elections. They'll give your people a greater sense of liberty, making them happier, helping you to keep winning elections. Conversely, once you upset your people, it can be hard to bounce back. If necessary, follow an oppressive path with plenty of soldiers - just keep your soldiers well paid and loyal.

Worker productivity

Remember that your people do two things that slow down their productivity. They eat and sleep. Neither thing do they do on the job so they wander away from work to do both. The farther they have to travel the slower they will return to the real task at hand. Laying out your city with an eye on travel times will improve your production greatly. Consider centralised market place locations and keeping adequate housing near all major employers.

Build roads

Since travel is the productivity killer, it is important to note the use of roads. Tropicans are generally lazy and will cut corners while walking. They also go faster down hill than up, for obvious reasons. When the terrain type is rough or grade of the land is steep you will find people will generally follow roads the most. Additionally, if the grade of the ground is such that a Tropican will not normally use it, build a road through it, you will see that they will then travel over this new section despite it's difficult slope. This is of particular interest near the docks.

Educate the workers

Education is the lifeblood of high profit industries on Tropico. Hiring one to three high school educated workers from off the island isn't too bad; however the cost becomes quickly prohibitive when you need to staff several factories. It's better to invest in education to solve these needs. There will be bad enough blood with them if they have to complain and a high school will do much to improve your island as a whole.

Variety, not quantity

Tropico is not the United States of America. More is not always better. A second high school, college or cathedral is rarely necessary. When building entertainment structures, focus on variety, and not multiple pubs or restaurants. Always consider the buildings you create carefully as each one has some impact, try to make it the most productive.

Factory upgrades

It's easy to overlook a building upgrade but the improvements they provide can be huge! Most upgrades are cheaper than new buildings but offer everything from improved worker happiness to entirely new product production. Many of the factory upgrades require electricity - so think about adding an electrical plant once you're well established.

Landscaping

People move around the island on their own and absorb the effects of the surrounding area. If the areas they go through daily are even slightly positive, it will have a good pay off to daily attitude improvement.

The appendices, which cover Building Types, People, Presidente Traits, and Edicts, are located on the CD. You can view these section with the Acrobat reader, which is included on the CD.

For more information and tips, refer to the BradyGames official guide to Tropico, which is also included on the CD, and an unofficial addendum to the BradyGuide that covers the Paradise Island expansion.

Finally, if you're interested in finding out how Tropico was made, watch the video documentary included on the CD entitled Tropico: Behind the Game.

Appendix A **BUILDING TYPES** HOUSING

Shack	
100	
THE	
- Alle	

Apartment \$5,000

Special

Not available for construction Built automatically by citizens. Can be bulldozed. Houses 1 family Base Housing Quality: 5

	Requirements		Notes	Houses 1 family
Allerth	Upgrades Income From	Rent		Base Housing Quality : 50
A 100 PM	Options			2 variations
4	Staff			
11837		SACTOR IN	5 h V	Average (
House \$1,000	Requirements		Notes	Houses 1 family
	Upgrades			Base Housing
400000	Income	From Rent		Quality : 70
40000 ASS	Options			3 variations.
All or	Staff			
AT RESERVE	J. 100.72	CHECK!	1000	1900
Luxury House \$2,000	Requirements	Electricity (2 Mw)	Notes	Houses 1 family
	Upgrades			Base Housing
-	Income	Rent		Quality : 95
Military of	Options			
	Staff			
ALL DEPO	300 0.0	D.JEP XIII		ALE TO SE
Tenement \$4,000	Requirements		Staff	
-	Upgrades		Notes	Houses 12
4430	Income	Rent		families
No.	Options	Normal Maintenance		Base Housing
W. 100		Roach Patrol		Quality: 3

Condominium \$6,000	Requirements Upgrades	Electricity	Staff	2 Maids if Time- Share
andre o	Income	Rent	Notes	Houses 4 families
400	Options Maintenance	Normal Roach Patrol		Base Housing Quality : 85
380388n	Maintenance	Tourist Time-Share		Serves as Tourist Accommodation if
dia				Time-Share
			The same	2007
unkhouse \$350	Requirements		Staff Notes	Houses 2 families
Contract of the Contract of th	Upgrades Income	Rent	Noies	Base Housing
Commence of the	Options	Normal		Quality : 25
1	Maintenance	Roach Patrol		
	3/3		TA NO	100
NDUSTRY				
(DOSTINI	100 M	Water Control	177.7	
umber Mill \$5,000	Requirements	Logging camp	Income	Refinement of
A-	Upgrades	Sawdust Burner \$2,000. Power Saw	Options	logs into lumber Sweat Shop
151000m		\$2,000 + 10 MW	-	Easy-Does-If
A11000		Electricity. Log	Staff	5 Factory Workers
- Aldrew		Debarker \$3,000 + 5 Mw Electricity	Notes	
A VIII		13/10/10	37/ABAN	Mark Mary
annery \$15,000	Requirements			canned pineapple,
	Upgrades	Packing House		canned coffee
ASSET L		\$3,000. Flash	Options	Sweat Shop
38.89		Freezer \$3,500 + 10 Mw Electricity	Staff	Easy-Does-If 8 Factory Workers
	Income	Refinement of	Notes	o raciory workers
1	Income	fish, pineapple,	Holes	
		coffee into		
		canned fish,		
5737/2017	100	Variable V		200
igar Factory \$10,000	Requirements		Income	Refinement of
	Upgrades	Climate Control		tobacco into
-		\$6,000 + 5 Mw Electricity	Options	cigars Sweat Shop
		Auto-roller	Opiions	Easy-Does-If
Discourse of the control of		\$12,000 + 10 Mw	Staff	8 Factory Workers
All Property		Electricity	Notes	
-		Skylights \$5,000		
conductory	100			
ewellery Factory	Requirements		0-4	gold into jewellery
13,000	Upgrades	Skylights \$3,000 Jeweller's Guild	Options	Sweat Shop Easy-Does-It
		\$5,000. Finishing	Staff	6 Factory Workers
100		Shop \$16,000 + 10	Notes	
C. AMBRICA	Income	Mw Electricity		
100	Income	Refinement of		

Staff

Notes

Houses 6 families

Base Housing

Quality: 60

Requirements ------

Rent

Normal Maintenance

Roach Patrol

Upgrades

Income

Options

Rum Distillery \$22,000	Requirements Upgrades	 Flavouring	Income	Refinement of sugar into rum
-094		Facility \$15,000. Mulching	Options	Sweat Shop Easy-Does-It
-		Machinery \$10,000 + 15 Mw Electricity	Staff Notes	12 Factory Workers

Furniture Factory \$17.000	Requirements Upgrades	Lumber Mill Exhaust Fans \$5,000 + 5	Income	Refinement of lumber into furniture
da		Mw Electricity Machining Centaur	Options	Sweat Shop Easy-Does-It
1111		\$8,000 + 15 Mw Electricity	Staff Notes	8 Factory Workers

Farm \$1,000	Requirements			Tobacco, Papaya
-	Upgrades			Bananas
AND DE	Income	Crop Production	Staff	4 Farmers
- Table 1	Options	Corn, Pineapple Coffee, Sugar	Notes	Soil quality for selected crop
MARK BY	100	BUT Y	Jak P	MOTOR TO
Ranch \$750	Requirements		Options	Cattle, Goats
(Links)	Upgrades	Smoke House	Staff	2 Farmers
1	_	\$2,000	Notes	Land quality
The same of	Income	Livestock production		for cattle/goats
ATT STORES	W A	production	A Part	Indicator.
Fisherman's Wharf	Requirements	Must be placed		the Sea
\$3,000	-	on shoreline	Staff	4 Fishermen
All I	Upgrades		Notes	Variations for
200500	Income	Fishing		N/S/E/W Fishing
A STATE OF THE PARTY OF THE PAR	Options	Clean Waste		quality
2000		Disposal. Back to		
Logging Camp \$1,500	Requirements		Options	Clear Cut
20gging camp 41,500	Upgrades	Tool Shop \$3,000	Opiolis	Selective Harvest
400	- 29	Horticulture	Staff	8 Lumberiacks

Mine \$3,000	Requirements Upgrades	Crusher \$1,500 + 5 Mw Electricity Separator \$5,000 + 10 Mw Electricity Screener \$3,000 + 10 Mw Electricity	Income Options Staff Notes	Extraction of various metal ores Iron, Bauxite, Gold All Metals 8 Miners Density for selected metal on map
TOURISM	840	4500		0 20 F
Bungalow \$400	Requirements Upgrades Income Options	Nightly Rate Auto-fee (50-100% occupancy). Manual Fee	Staff Notes	i Maid i couple occupancy. Base Tourism Quality: 70. Middle-class Tourism rating of area.
P. Paller		ALC: N	E 7 N	
Cheap Hotel \$3,000	Requirements Upgrades Income Options	Nightly Rate Auto-fee (50-100% occupancy). Manual Fee 2 Maids	Notes	10 couple occupancy. Base Tourism Quality: 30. Low-class Tourism rating of area.
A A SA	Sidii	L maius		ANY J. K. L. COMM.
Hotel \$5,000	Requirements Upgrades Income Options	Nightly Rate Auto-fee (50-100% occupancy). Manual Fee 3 Maids	Notes	i2 couple occupancy. Base Tourism Quality: 50. Middle-class Tourism rating of area.
N. O. S.	J.u.i	o addited	50W3A	COMPULATED
Luxury Hotel \$12,000	Requirements Upgrades Income Options	Nightly Rate Auto-fee (50-100% occupancy). Manual Fee	Notes	15 couple occupancy. Base Tourism Quality: 75. High-class Tourism rating of area.
4	Staff	6 Maids		
Pool \$4,000	Requirements Upgrades Income Options Staff Notes	Any hotel Admission fee No Dress Code Upscale Dress Code 2 Attendants 16 couple occupancy.		Base Entertainment Quality: 60. High-class Quality of environment

Station \$1,500

Logging

Income

Notes

Spa \$5,000	Requirements	Any hotel	Staff	3 Attendants
- Alle	Upgrades		Notes	9-person occupancy
The Contract of	Income	Admission fee		Base Entertainment
100 AND	Options	No Dress Code		Quality: 90
dr.		Upscale Dress Code		
Scenic Outlook \$1,000	Requirements	A hotel	Notes	6-person occupancy
	Upgrades			Base Entertainment
-	Income	Admission fee		Quality: 50. Quality
1	Options	Mimeographed		of environment
C-1000-12		Handout. 4-Colour		g correlation to
-		Brochure	entertainm	eni quality)
	Staff	1 Affendant	1.73	
16.16	7 134		F 1039	
Archaeological Site	Requirements	Archaeological Site	Notes	10-person occupancy
\$2,000	Upgrades Income	Admission fee		Base Entertainment Quality: 70. Must be
Research/ Visitor Centre	Options	Mimeographed		upgraded onto
	07	Handout. 4-Colour		Archaeological Site
Willy.		Brochure		-
4	Staff	2 Professors	CAL MC I	V. T. T. C.
Souvenir Shop \$1,250	Requirements	Any hotel	Staff	2 Shopkeepers
504 TOME 5110P 41,250	Upgrades	Any noier	Notes	10-person occupancy
0.000	Income	Tourist Purchases	Noies	Base Entertainment
1000	Options	T-shirts		Quality: 35
Section 1	Opiions	Arts and Crafts		Quality: 55
4.		Alls und Cluits		
	1000	PARTIE D	710/10	
Beach Site \$500	Requirements	Any hotel		Base Entertainment
	Upgrades			Quality: 50
1	Income	Admission fee		Quality of
MALES OF THE PERSON NAMED IN	Options	No Dress Code		environment
1	l	Upscale Dress Code		Variations for
	Staff	1 Attendant		N/S/E/W
PT # 24 (10) ACC	Notes	10 couple occupancy.	TOP CA	and the same of th
Marina \$6.000	Requirements	Any hotel, must be	Notes	10-person occupancy
Maiila 90,000	wednitements	placed on shoreline	Motes	Base Entertainment
	Upgrades			Quality: 80
450	Income	Admission fee		Variations for
300	Options	Boat Tours		N/S/E/W Quality of
-				=
		Charter Fishing		environment

Nature Reserve \$1,500	Requirements Upgrades	Any hotel	Notes	8-person occupancy Base Entertainment
-	Income Options	Admission fee Mimeographed		Quality: 60 Quality of
	opiions	Handout		environment
1		4-Colour Brochure		
-	Staff	1 Professor		
Duty Free Shop	Requirements	Any hotel, any factory	Staff Notes	3 Shopkeepers 9-person
\$2,000	Upgrades		Notes	occupancy
-	Income	Tourist purchas-		Base
100	es	_		Entertainment
A STATE OF THE PERSON NAMED IN	Options	Legal-Limit Sales Unlimited Sales		Quality: 55
ACCOUNT OF THE PARTY OF		Unlimited Sales	180 18	
Tennis Court	Requirements	Any hotel	Notes	8-person
\$4.000	Upgrades		Noics	occupancy
44,000	Income	Admission fee		Base
	Options	No Dress Code		Entertainment
- CONTRACTOR -		Upscale Dress		Quality: 75
200	g	Code		Quality of
Anna Paris of	Staff	1 Attendant	and the	environment
Miniature Golf	Decreirements	Ann hetel	Water	12 nargan
\$3.000	Requirements Upgrades	Any noiei	Notes	12-person occupancy
40,000	Income	Admission fee		Base
Albin.	Options	No Dress Code		Entertainment
- 1000	-	Upscale Dress		Quality: 55
100		Code		
Maria City Barrell	Staff	2 Attendants	ARROY (19)	ARCHITECTURE
Ren Dillere			A C A REST, 130	A CONTRACT OF A
Colonial Fort		Colonial Fort	Notes	6-person
Artefact Dig \$1,500	Upgrades Income	Admission fee		occupancy Base
A.	Options	Display Room		Entertainment
- Children	opnons	Private Artefact		Quality: 45
The same of the sa		Auction	One of three mu	itually exclusive
100	Staff	2 Professors	developments o	f Colonial Fort
er/edisor	7. 11. (1)			
Beach Villa	Requirements	Electricity (3	Options	Auto Fee (50-100%
\$4,000]	Mw), must be		occupancy)
0.00		placed near shoreline	Staff	Manual Fee 1 Maid
No. of Concession,	Upgrades	snoreline	PIGII	2-couple occupancy
A 2000	Income	Nightly Rate		Base Tourism
THE PERSON NAMED IN				

ENTERTAINMENT

Pub \$800	Requirements Upgrades Income	Meal/Drinks Charge	Staff Notes	2 Barmaids 8 couple occupancy. Base Entertainment
11.	Options	No Dress Code Upscale Dress Code		Qualify: 35
		A value	THE P	
Night Club \$4,000	Requirements	Pub Electricity (8 Mw)	Staff Notes	4 Barmaids 15 couple occupancy.
1990	Upgrades			Base Entertainment
	Income Options	Admission Fee No Dress Code		Quality: 70
A STATE OF	Opilons	Upscale Dress Code		
PEA INC.	KI SIT		DUPPLIT	THE OWNER OF THE OWNER,
Restaurant \$2,000	Requirements		Staff	2 Cooks
-	Upgrades		Notes	10 couple occupancy.
	Income	Meal Charge		Base Entertainment
A REMOVE	Options	Paper Placements	Drimary nove	Quality: 40 ose is entertainment,
44.52-75		Cloth Napkins Linen Tablecloths		ose is entertainment, ugh Tropicans will eat
2.000	10	Tillen I ablectoins	meals there o	
Giff Land	May the		C. COLF	ALC: UNITED A DEC
Gourmet Restaurant	Requirements	Restaurant	Staff	4 Cooks
\$3,000		Electricity (5 Mw)	Notes	12 couple occupancy.
	Upgrades			Base Entertainment
- NEW COLUMN	Income	Meal Charge		Quality: 80
6 5 5	Options	Paper Placements		pose is entertainment,
		Cloth Napkins Linen Tablecloths	meals there o	ough Tropicans will eat
CHARLES F. LOS	GOLD TO BE			
Sports Complex				
	Requirements Upgrades	Electricity (20 Mw)	Staff Notes	6 Athletes 24 couple occupancy.
\$25,000	Income	Admission Fee	110105	Base Entertainment
ARREAS.	Options	No Booze Allowed		Quality: 60
4697		Drunk and Disorderly		
		16,335	10	1
Casino \$10,000	Requirements Upgrades	Electricity (25 Mw)	Staff	Black Jack, Baccarat 4 Pitbosses
1	Income	Admission Fee	Notes	9 couple occupancy.
1	Options	Nickel Slot Machines		Base Entertainment Quality: 55
		7		
Cabaret \$4,000	Requirements		Staff	3 Showgirls
Alla.	Upgrades		Notes	9-person occupancy.
1000	Income	Admission Fee		Base Entertainment
40000	Options	No Dress Code		Quality: 60
Trape CO.	I	Upscale Dress Code		

Movie Theatre \$3.000	Requirements Upgrades	Electricity (2 Mw)		El Presidenté's Home Movies
	Income Options	Admission fee World Premieres The Pope says Two Thumbs Up! Hollywood Classics Russian Epics	Staff Notes	3 Attendants 15-person occupancy Base Entertainment Quality: 45 Only four allowed per island+
El Presidenté's	1, SCORE 105			VX
hildhood Home	Requirements Upgrades		Notes	6-person occupancy Base
2,000	Income	Admission fee		Entertainment
500	Options	Loudspeakers		Quality: 40
AND DESCRIPTION OF THE PERSON NAMED IN		Presidential		Only two allowed
1	Staff	Retirement Fund 2 Shopkeepers		per island
TE CHOOSE	TOUGHT O	1000100	SHA.	
Colonial Fort	Requirements	Colonial Fort	Notes	12-person
Museum \$2,500	Upgrades			occupancy
- 2	Income Options	Admission fee		Base Entertainment
-	Opnons	Mimeographed Handout		Quality: 55
大大の日本日		4-Colour Brochure	One of thr	ee mutually exclusive
	Staff	3 Teachers	developme	ents of Colonial Fort
W S	ENON!	MEDIE NO		BOT W
Conservatory 3,000		Electricity (4 Mw)	Notes	10-person
3,000	Upgrades Income	Admission fee		occupancy Base
.400	Options	Mimeographed		Entertainment
6	1	Handout		Quality: 50
THE PARTY OF		4-Colour Brochure		Quality of
- AND 1294	Staff	2 Professors		environment

GOVERNMENT

Palace	Special Pre-	existing Building	or destroyed, your
100	Income	see Notes	regime is done - you
· ·	Options	Normal Training	must flee.
BOSIN A	?	Special Op	Soldiers exert government control,
40.40		Training	reducing uprising risk, and fight
- BOOK 18	Staff	4 Soldiers	rebels.
4000	Notes	If palace is captured	

AREL	-81112			
Armoury \$3,000	Requirements Upgrades Income		Notes	Generals allow building of guard stations.
	Options Staff	Normal Training Special Op Training 3 Generals	Generals ca soldiers.	n also fight like regular
Cally and	1000		100	
Immigration Office \$2,500	Requirements Upgrades Income Options Immigration	Open-Door	Staff Notes	Here Alive 2 Bureaucrats Only one Allowed per Island
Sugar.	,	Skilled Workers Welcome Tropico First Love It or Leave It Nobody Gets Out of	and the hig	ureaucrats working here, her their skill level, the immigration impact.
1 Vine		J 19	MEA	
Radio Station \$10,000	Requirements Upgrades Income Options	Electricity (10 Mw) El Presidenté, All Day, Radio Free Tropico, Menudo's Greatest Hits. Baja Bachata. Ossified Opera		2 Journalists Only four allowed per Island. Radius of Influence ournalists working here, her their skill level, the impact.
Car Stod	The Title	100000000000000000000000000000000000000	Topic.	100
Newspaper \$7,000	Requirements Upgrades Income Options	El Presidente's Picayune Free Press and Dispatch Voice of the Workers Financial Times Soldado de Fortuna	•	The Word of God Coupons'n'More 3 Journalists Only five allowed per Island. Radius of Influence ournalists working here, her their skill level, the impact.
30	18649	3/6	10 40	4
TV Station \$15,000	Requirements Upgrades Income Options	Electricity (15 Mw) Your Government, Your Friend Learning with Larry Yanqui Sitcoms 24 Hour Sumo Wrestling		Russian Soap Operas 3 Journalists Only six allowed per Island. Radius of Influence ournalists working here, her their skill level, the impact.

Diplomatic Ministry	Requirements	Electric Power	Notes	Only one Allowed
\$5.000		Planf		per Island. The
+5,000	Upgrades Income			more bureaucrais
-	Options	Neutral Policies		working here, and the higher
	Opiions	Pro-American		their skill level,
and the same	Policies	110 111110110011		the greater the
100		Pro-Russian		foreign policy/
ARECT.	Policies			attitude impact.
	Staff	3 Bureaucrais		
	ALC: N			Charles Company
Police Station	Requirements		Notes	Police station
\$2.000	Upgrades			itself reduces crime
F-10-2-100	Income			slightly. Policemen
	Options	Normal Training		pairol nearby areas,
No. 74	94-#	Special Op Training 6 Policemen		reducing crime more.
-Qia	Staff	6 Policemen		
	A STATE	THE REAL PROPERTY.	171	
Guard Station	Requirements	At least one		Special Op Training
\$1,500		working general	Staff	3 Soldiers
-		per guard	Notes	Soldiers exert
100		station.		government control,
1	Upgrades			reducing uprising
623 P.S.	Income			risk, and fight
10	Options	Normal Training		rebels.
WILL BOW	7.2-7/A	HOTE Y	975624	DAY OF S
Army Base	Requirements	Armoury	Notes	Houses 15
\$10,000	Upgrades			military families
44.00	Income			Base Housing
	Options	Normal Training		Quality: 75
ALCOHOL: NAME OF TAXABLE PARTY.		Special-Op	Exerts governme	nt control provides
		Training		care, religion and
1	Staff	3 Generals	entertainment s	
DAY COLON	1 3000	Mark, 486 V	2 BOX 7 W	CARRY TO B
Colonial Fort	Requirements	Colonial Fort	Notes	9 inmates
Dungeon \$2,000	Upgrades			Allows use of '
	Income			Capture' edict
				-
1000	Options	Regular Gruel		Exerts
THE REPORT OF	1	Imitation Gruel		government
Ann.	Staff	3 Soldiers		control

HIIMAN SERVICES

Health Clinic \$3,000	Requirements Upgrades		Staff	Gerontology 2 Doctors
	Income		Notes	8-Patients Occupancy
150	Options	Preventive Medicine		Base Health Care
4 5		Obstetrics		Rating: 50
	DAIN I			
Hospital \$12,000	Requirements	Clinic (15 Mw)	Staff	4 Doctors
-	Upgrades	Electricity	Notes	12-Patients Occupancy
100	Income			Base Health Care
J. (1) 100 cm	Options	Preventive Medicine		Rating: 90
A STATE OF THE PARTY OF THE PAR		Obstetrics		
~		Gerontology		
Character 44 000	N APP		11000	
Church \$6,000	Requirements		Notes	12-Visitor Occupancy
	Upgrades			Base Religious
la.	Income			Quality Rating: 60
No. of Lot	Options Staff	4 Priests		
IN CARL OF	J. G.	7 1 110010	A LONG	100
Cathedral \$20,000	Requirements	Church	Notes	16-Visitor Occupancy
	Upgrades		Holes	Base Religious
A	Income			Quality Rating: 95
100000	Options			,,
A COLUMN	Staff	4 Bishops		
ACT BY	100	S REPORT	100	
High School \$8,000	Requirements		Staff	6 Teachers
	Upgrades		Notes	12-Student
1	Income Options	General Education	Occupancy	
A 100 PM	Opnons	Parochial		
380000000000000000000000000000000000000		Education		
- 100 mm		Military		
		Education		
10000000	THE STATE OF	A STATE OF THE PARTY OF THE PAR		100 A 17 A 18
College \$12,000	Requirements	High School	Staff	8 Professors
m	Upgrades Income		Notes	16-Student
In Table 1	Options	General Education	Occupancy	
MD Section		Parochial		
The state of		Education		
THE RESERVE TO A SECOND CO.	1	Military		
10190000		Education		

Marketplace \$500	Requirements		locate your marketplace close to your
	Upgrades		population. The marketplace tends to
	Income	Food Purchases	act as a warehouse of food, seldom
740000	Options		running short, if your island is pro-
400	Staff	1 Shopkeeper	ducing adequate food (whereas farms
	Notes	Marketplace does	are seasonal and are often out of
		not 'sell' food - it	food).
1		just distributes it	-
1		(as do farms).	If there's no worker, the marketplace
			is closed until a new worker starts
	The advantage	of using a market-	there.
	_	is is that you can	

Dock \$2,000	Requirements Upgrades Income	Must be placed on shoreline All goods must be	Options	exports. All Ships Freighters Only Yachts Only
10		loaded onto freighter before your treasury is paid. Dock itself receives no revenue from	Staff Notes	4 Dockworkers Variations for N/S/E/W
Airport \$16,000	Requirements Upgrades Income	Enhanced Terminal \$6,000 Control Tower \$8,000 · 10 Mw Electricity Ticket Fee (\$100 for coach, \$200 for first class)	Options Staff Notes	Coach Service First Class Service 2 Engineers Having both engineers, highly skilled, allows planes to be turned around faster, increasing total landings.
	10000	CORP. LEC	S 20	
Teamster's Office \$2,000	Requirements Upgrades Income Options	Coach Service First Class Service 2 Teamsters	Notes	Teamsters haul 3 times more goods per trip than ordinary workers.
		A GA		14.0
Construction Office	Requirements	·	Options	Sweat Shop
\$2,000	Upgrades		C4-44	Easy-Does-If
-	Income		Staff Notes	2 Labourers

Requirements		staffed power plant
Upgrades		generates 100 Mw.
Income		Fewer workers
Options	Fuel - Coal	reduce output.
	Fuel - Gas	Highly skilled work
Staff	8	ers increase output
Notes	An average, fully	
	Upgrades Income Options	Upgrades

Electric Substation	Requirements	Electric Power Plant	share power with
\$2,000	Upgrades		all buildings on the
	Income		grid.
-	Options		
ASTRONO .	Staff		If there's a power shortage, a rolling
400 NASA	Notes	Extends electrical	blackout will be implemented auto-
- ALC: 120		grid. All power	matically.
		plants on same grid	

Bank \$8,000	Requirements		Notes	*Slush Fund Feeds
-	Upgrades Income Options	see Notes Urban Development		Money to Swiss Bank Account **Off-Shore Banking
Donate H		Presidential Slush Fund* Tourist's Off-		Accounts Provide Income (50 max)
dia.	Staff	Shore Banking** 5 Bankers		

Appendix B People Chart

UNEDUCATED

Farmer	Buildings Worked At	Lumberjack	Buildings Worked At
Ť	Farm Ranch	Ŷ	Logging Camp
Labourer	Buildings Worked At	Teamster	Buildings Worked At
Ŷ	Construction Office	R	Teamster's Office
Miner	Buildings Worked At	Fisherman	Buildings Worked At
Ť	Mine	-	Fisherman's Whari
Dockworker	Buildings Worked At	Showgirl	Buildings Worked At
	Dock	-	Cabaret
Maid	Buildings Worked At	Cook	Buildings Worked Af
	Bungalow Cheap Motel Hotel Luxury Hotel	Ž.	Restaurant Gourmet Restaurant

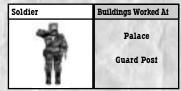
Barmaid	Buildings Worked At
٠	Pub
JM).	Nightclub

Attendant	Buildings Worked At
	Pool Site
W	Beach Site Scenic Outlook
- 11	Spa

HIGH SCHOOL EDUCATED

Priest	Buildings Worked At
**	Church

Athlete	Buildings Worked At
*	Sports Complex



Policeman	Buildings Worked At
6	Police Office
M	Prison



Shopkeeper	Buildings Worked At
8	Market
7	Souvenir Shop

Teacher	Buildings Worked At
ů	High School

Bureaucrat	Buildings Worked At
D.	Immigration Office
Ħ	Diplomatic Ministry


Factory Worker	Buildings Worked At
Ŕ	Lumber Mill Cannery Cigar Factory Jewellery Factory Rum Distillery

COLLEGE EDUCATED


General	Buildings Worked At
R	Armoury



Professor	Buildings Worked At
3	University Archaeological Site
417	Research/ Visitor's Centre



Engineer	Buildings Worked At
4	Electric Power Plant
T	Airport





SPECIAL

Slob Tourist	Notes
	Will visit Tropico and spend money on attractions.

Rich Tourist	Notes
Ā	Will visit Tropico and spend money on attractions.
À,	Typically stays in nicer hotels and has more money to spend.

Rebel	Notes
R	Citizens who ar angry with the go ernment. Not vis ble on map unled attacking or nea main city.

Unemployed	Notes
	Will wander city until a job is avail- able.

Student	Notes
	Attends schools to become educated.

Too old to work.
Will wander map "enjoying retire- ment" until passing away.

Mother	Notes
120	Too busy taking care of children to hold a job.

Child	Notes
雪人	Will wander map and play until age 13. (Tropicans star work at a young age).

Spring Break Tourist	Notes
* *	Will visit Tropico and spend money on attractions. Prefers drinking but may riot. Arrives mostly by coach air travel in the spring.

Eco-Tourist	Notes
1	Will visit Tropico and spend money on attractions. Prefers sightseeing and has more money than Slobs have.

Appendix C PRESIDENTÉ ATTRIBUTES

BACKGROUND

Moscow U.	+10% Communist Faction: Communist Faction respects you 10% more. +30% Russian Relations: Russia respects you 30% more. +10% Education: All citizens learn 10% faster when attending Tropican schools, and improve job skills 10% faster15% U.S. Relations: United States respects you 15% less.
Harvard U.	*10% Capitalist Faction: Capitalist Faction respects you 10% more. *30% U.S. Relations: United States respects you 30% more. *20% Education: All citizens learn 20% faster when attending Tropican schools, and improve job skills 20% faster15% Russian Relations: Russia respects you 15% less.
Miner	*10% Communist Faction: Communist Faction respects you 10% more. *10% Capitalist Faction: Capitalist Faction respects you 10% more. *50% Miner Productivity: Miners work 50% faster20% Environmental Faction: Environmentalist Faction respects you 20% less.
Farmer	*10% Communist Faction: Communist Faction respects you 10% more. *50% Farmer Productivity: Farmers work 50% faster10% Intellectual Faction: Intellectual Faction respects you 10% less.
Biblical Scholar	*10% Religious Faction: Religious Faction respects you 10% more. *5% Intellectual Faction: Intellectual Faction respects you 5% more. *10% Education: All citizens learn 10% faster when attending Tropican schools, and improve job skills 10% faster. -15% Crime Rate: Crime is 15% lower (better).
Man of the People	+20% Communist Faction: Communist Faction respects you 20% more. -5% Religious Faction: Religious Faction respects you 5% less
Booze Baron	*100% Rum Revenue: Rum sells for twice the normal price5% Religious Faction: Religious Faction respects you 5% less.

Leftist Author	+10% Communist Faction: Communist Faction respects you 10% more. +15% Intellectual Faction: Intellectual Faction respects you 15% more. +20% Education: All citizens learn 20% faster when attending Tropican schools, and improve job skills 20% faster.
Fortunate Son	+10% Overall Respect: All Tropican Factions respect you 10% more -10% Intellectual Faction: Intellectual Faction respects you 10% less (this bal- ances out with the overall bonus, meaning intellectuals' opinion of you has no net change).
Self-made Man	*10% Capitalist Faction: Capitalist Faction respects you 10% more. *10% U.S. Relations: United States respects you 10% more. *15% Factory Worker Productivity: Factory Workers produce goods at 15% higher rate.
Silver Spoon	*25% Capitalist Faction: Capitalist Faction respects you 25% more. *10% Tourism Rating: Tourists automatically rate island 10% higher. *10% Factory Worker Productivity: Factory Workers produce goods at 10% higher rate. *20% Starting Cash: Start game with 20% more cash. *10% Communist Faction: Communist Faction respects you 10% less.
Generalissimo	+30% Military Faction: Military Faction respects you 30% more20% Liberty: Citizens feel 20% more oppressed. +15% Soldier Productivity: Soldiers exert 15% more government control, and are faster and better shots.
Chief of Police	+10% Military Faction: Military Faction respects you 10% more10% Liberty: Citizens feel 10% more oppressed40% Crime Rate: Crime is 40% lower (better).
Developer	*20% Capitalist Faction: Capitalist Faction respects you 20% more10% Environmentalist Faction: Environmental Faction respects you 10% less50% Pollution: Pollution is 50% worse20% Building Cost: All buildings cost 20% less to construct.
Naturalist	+15% Intellectual Faction: Intellectual Faction respects you 15% more. +25% Environmentalist Faction: Environmental Faction respects you 25% more. +30% Pollution: Pollution is 30% lighter. +10% Building Cost: All buildings cost 10% more to construct.

Professor	+20% Intellectual Faction: Intellectual Faction respects you 20% more. +50% Education: All citizens learn 50% faster when attending Tropican schools and improve job skills 20% faster.
45.0	THE RESERVE OF THE PARTY OF THE
Pop Singer	+5% All Factions: All Tropican Factions respect you 5% more. +10% U.S. Relations: United States respects you 10% more. +10% Tourism Rating: Tourists automatically rate island 10% higher. +50% Night-club Effectiveness: Night-clubs have a 50% higher quality rating.
Travel Ageni	+20% Tourism Rating: Tourists automatically rate island 20% higher. +10% Entertainment Quality: Attractions and entertainment's have a 10% higher quality rating.
RISE TO PO	WER
Communist Rebellion	Very Low Democratic Expectations +10% Communist Faction: Communist Faction respects you 10% more. +25% Russian Relations: Russia respects you 25% more. +10% Farmer Productivity: Farmers work 10% faster.
	THE COURSE OF THE PERSON OF TH
Capitalist Rebellion	Low Democratic Expectations +25% U.S. Relations: United States respects you 25% more. +10% Capitalist Faction: Capitalist Faction respects you 10% more. +10% Factory Worker Productivity: Factory Workers produce goods 10% faster.
	poytogos ann 132 peretugas ann 132 peretugas A
ATT 1501	
Elected as Socialist	High Democratic Expectations. *10% Communist Faction: Communist Faction respects you 10% more. *15% Russian Relations: Russia respects you 15% more. *20% Liberty: Citizens feel 20% more liberated.
	*10% Communist Faction: Communist Faction respects you 10% more. *15% Russian Relations: Russia respects you 15% more.

- Very High Democratic Expectations.
 +5% Capitalist Faction: Capitalist Faction respects you 5% more.
 +15% U.S. Relations: United States respects you 15% more.
 +20% Liberty: Citizens feel 20% more liberated.
 +20% Factory Worker Productivity: Factory Workers produce goods 20% faster.

Elected for "Family Values"	Very High Democratic Expectations. 15% Religious Faction: Religious Faction respects you 15% more. 20% Liberty: Citizens feel 20% more liberated. 10% Tourist Rating: Tourists automatically rate island 10% higher.
Hotel Corporate Buyout	Moderate Democratic Expectations. -10% Capitalist Faction: Capitalist Faction respects you 10% more. -5% Environmentalist Faction: Environmental Faction respects you 5% more. -15% U.S. Belations: United States respects you 15% more. -10% Liberty: Citizens feel 10% more liberated. +30% Tourism Rating: Tourists automatically rate island 30% higher. Free Hotel at game start: May place a Hotel for free and completed instantly.
Milifary Coup	Near Nil Democratic Expectations. +20% Military Faction: Military Faction respects you 15% more. -20% Liberty: Citizens feel 20% more oppressed. -20% Crime Rate: Crime is 20% lower (better). -25% Military Building Cost: Military buildings cost 25% less to construct.
Religious Appointment	Low Democratic Expectations. *15% Religious Faction: Religious Faction respects you 15% more. -25% Religious Building Cost: Religious buildings cost 25% less to construct.
Installed by KGB	Very Low Democratic Expectations. 10% Communist Faction: Citizens feel 10% more oppressed. 40% Russian Relations: Russia respects you 40% more. -30% Liberty: Citizens feel 30% more oppressed. Uneducated allowed to be soldiers: The normal requirement for soldiers to have high school education is waived.
Installed by CIA	Low Democratic Expectations. *10% Capitalist Faction: Capitalist Faction respects you 10% more. *40% U.S. Relations: United States respects you 40% more. -30% Liberty: Citizens feel 30% more oppressed. \$2000 Annual CIA Stipend: Receive \$2000/year from the CIA.
Bought the Election	Low Democratic Expectations. -5% Intellectual Faction: Intellectual Faction respects you 10% less. Can commit election fraud with lower consequences: You can fraudulently alfold the ballots (versus 20% normally), and the impact of your fraud is only hat the normal anger.

POSITIVE TRAITS

Charismatic	+5% All Factions: All Tropican Factions respect you 5% more. +50% Radio/TV Dogma Effectiveness: Radio/TV propaganda is 50% more successful.			
Hardworking	+10% Overall Productivity: All citizens work 5% faster.			
Financial Genius	+10% Capitalist Faction: Capitalist Faction respects you 10% more. +20% Factory Worker Productivity: Factory Workers produce goods 20% faster25% Bank and Shop Cost: Banks and shops cost 25% less to build.			
Green Thumb	*10% Environmentalist Faction: Environmental Faction respects you 10% more10% Factory Worker Productivity: Factory Workers produce goods 10% slower50% Pollution: Pollution is 50% lighter.			
Administrator	*10% Education: All citizens learn 10% faster when attending Tropican schools, and improve job skills 20% faster10% Building Cost: All buildings cost 10% less to construct.			
Diplomat	*5% U.S. Relations: United States respects you 5% more. *5% Russian Relations: Russia respects you 5% more. Start with Embassy: Embassy already on island at beginning of game (staffed with one bureaucrat)			
Empathy	+10% All Factions: All Tropican Factions respect you 10% more. -10% Intellectual Faction: Intellectual Faction respects you 10% less.			
Entrepreneurial	+10% Foreign Trade: All exports sell for 10% higher prices.			
Incorruptible	*10% Religious Faction: Religious Faction respects you 10% more. *10% Intellectual Faction: Intellectual Faction respects you 10% more. *30% Crime Rate: Crime is 30% lower (better). Swiss Bank Prohibited: You will not be allowed a Swiss Bank Account.			
Scholarly +20% Intellectual Faction: Intellectual Faction respects you 20% more. +30% Education: All citizens learn 30% faster when attending Tropics and improve job skills 30% faster.				

Low Democratic Expectations.
-10% Overall Respect: All Tropican Factions respect you 10% more.

Heir Apparent

Athletic	+5% Military Faction: Military Faction respects you 5% more5% Intellectual Faction: Intellectual Faction respects you 5% less20% Sports Complex Cost: Sports Complex costs 20% less to build. +50% Sports Complex Effectiveness: Sports Complex has 50% higher quality rating.
Well Travelled	+10% Capitalist Faction: Capitalist Faction respects you 10% more. +5% Intellectual Faction: Intellectual Faction respects you 5% more. +10% Tourism Rating: Tourists automatically rate island 10% higher. Attracts Rich Tourists: Increases chance of rich tourists visiting the island.
Sociable	+5% Communist Faction: Communist Faction respects you 5% more. +10% Tourism Rating: Tourists automatically rate island 10% higher. +10% Crime Rate: Crime is 10% higher (worse). Attracts Spring Break Tourists: Increases chance of spring break tourists visiting the island.

FLAWS

Klepiomaniac	-10% Capitalist Faction: Capitalist Faction respects you 10% less10% Religious Faction: Religious Faction respects you 10% less10% Factory Worker Productivity: Factory Workers produce goods 10% faster100% Souvenir Shop Maintenance: Souvenir Shop costs 100% more to maintain.				
Womaniser	-10% Religious Faction: Religious Faction respects you 10% less10% Women's Respect: Women respect you 10% less.				
Compulsive	-15% Religious Faction: Religious Faction respects you 15% less.				
Liar	-15% Intellectual Faction: Intellectual Faction respects you 15% less.				
	-5% All Factions: All Tropican Factions respect you 5% less.				
Ugly	-10% Tourist Rating: Tourists automatically rate island 10% lower.				
Tall control	-15% Religious Faction: Religious Faction respects you 15% less.				
Alcoholic	-5% Global Productivity: All citizens work 5% slower.				
	+10% Russian Relations: Russia respects you 10% more.				
	-20% U.S. Relations: United States respects you 20% less.				
Flatulence	-10% Russian Relations: Russia respects you 10% less. Palace Guard Double Salary: Soldiers employed at palace must be paid at least \$20 per month (double the normal rate).				
Compulsive Gambler	-10% Religious Faction: Religious Faction respects you 10% less. Annual Gambling Binge: Yearly gambling binge costs Tropico's treasury from \$30 up to \$1,500 (although you may also win, rarely).				

Paranoid	-10% All Factions: All Tropican Factions respect you 10% less10% Military Faction: Military Faction respects you 10% more. Police Resented Like Soldiers: Police have the same negative impact on liberty as soldiers (ordinarily, they only have one quarter of the negative impact).
Coward	-5% Military Faction: Military Faction respects you 5% less. Soldiers and supporters twice as likely to flee in battle: In the heat of battle, your supporters quickly turn tail and run.
Moronic	-50% Education: All citizens learn 50% slower when attending Tropican schools, and improve job skills 50% slower. Universities Prohibited: You will not be allowed to build Universities.
Short Tempered	-15% Intellectual Faction: Intellectual Faction respects you 15% less -10% Military Faction: Military Faction respects you 10% less
Pompous	-20% U.S. Relations: United States respects you 20% less. +30% Edict Cost: All edicts cost 30% more \$. (Non-monetary costs are not affected).
Tourette's Syndrome	-5% All Factions: All Tropican Factions respect you 5% less15% U.S. Relations: United States respects youl 25% less15% Russian Relations: Russia respects you 15% less. \$1,000 Pay-Per-View Revenue: Pay-Per-View rights sell for \$1,000 yearly, which is deposited into the Tropican treasury.
Cheapskafe	-10% Communist Faction: Communist Faction respects you 10% less5% Building Cost: All buildings cost 5% less to construct. Restricted Worker Pay: \$25/month salary cap, per worker (versus \$50/month, normally).
Religious Zealof	+5% Religious Faction: Religious Faction respects you 5% more25% Intellectual Faction: Intellectual Faction respects you 25% less. +50% Church Visits: Citizens attend church 50% more often.
Greaf Schmoozola	-20% Intellectual Faction: Intellectual Faction respects you 20% less -10% U.S. Relations: United States respects you 10% less10% Russian Relations: Russia respects you 10% less10% Respect of Least Intelligent: Citizens with IQ's in the bottom 25% respect you 10% more.

Appendix D EDICT TYPES

PEOPLE

	COST	DURATION	REQUIRE- MENTS	NOTES
Arrest	\$500	7 year jail ferm	Police Station	Strongly decreases target's respect for you. Lesser decrease of target family's respect for you Small decrease of bystanders' respect for you
Bribe	\$1,000	Declining effect over 3 years	Bank	Strongly increases target's respect for you. Lesser increase of target family's respect for you
Heretic	\$500	Permanent (Family effect declines over time)	Cathedral	Target becomes shunned by society, can no longer protest or lead coup or uprising Target and family lose respect for you
Eliminate	\$500	Permanent (Family and bystander effect declines over time)	Guard Tower	Strongly decreases respect for you by target's extended family and bystanders
Capture	\$500	3 year dungeon ferm	Colonial Fort Dungeon	Strongly increases target's respect for you if target survives. Small decrease of bystanders' respect for you. Strongly decreases target family's respect for you if target dies.

FOREIGN POLICY

(only 1 Foreign Policy edict allowed every 2 years)

		Annual Control		
	COST	DURATION	REQUIRE- MENTS	NOTES
Praise U.S.	\$500	3 years	Embassy	Increases U.S. goodwill Lesser decrease to Russian goodwill
Trade Delegation to U.S.	\$1,000	Varies	Embassy U.S. Relations: Cold or Better	Variety of potential positive results with the U.S., including one-time foreign aid, higher export prices, free buildings, and free skilled workers.
U.S. Development Aide	\$2,000	Permanení	Embassy U.S. Relations: Cool or Better	Reduces airport and electric power plant construction costs by 50%
Alliance with U.S.	\$6,000	Permanení	Embassy U.S. Relations: Very Good or Better	U.S. builds military base on island. U.S. pays \$1,000 "rent" annually. Increases U.S. goodwill. Decreases Russian. goodwill U.S. more likely to invade if relations turn bad
Praise Russia	\$500	3 years	Embassy	Increases Russian goodwill Lesser decrease to U.S. goodwill
Trade Delegation to Russia	\$1,000	Varies	Embassy Russian Relations: Cold or Better	Variety of potential positive results with Russia, including one-time foreign aid, higher export prices, free buildings, and free skilled workers
Russian Development Aide	\$2,000	Permanent	Embassy Russian Relations: Cool or Better	Reduces tenement and apart- ment complexes construction costs by 50%
Alliance with Russia	\$6,000	Permanent	Embassy Russian Relations: Very Good or Better	Russia builds military base on island. Russia pays \$1,000 "reni" annually. Increases Russian good- will. Decreases U.S. goodwill Russia may likely to invade if rela- fions furn bad

ECONOMIC

	COST	DURATION	REQUIREMENTS	NOTES
Industry Ad Campaign	\$8,000	3 years	Any 2 Factories TV Station	Raises prices for exports of Tropican industrial goods by 20% (only goods processed by a facto- ry, including cigars, rum, canned goods, lumber, and jewellery)
Air Pollution Standards	\$500	Permanent (can be cancelled)	Any Factory	Factory pollution reduced by 50% Factory maintenance costs raised by 20%
Tourism Ad Campaign	\$5,000	3 years	Any Hotel TV Station	Increases tourism rating 40%. One time only
The Headliner!	\$5,000	Permanení	Nightclub	Increases tourism rating 20% Increases local entertainment quality 10%. Increases U.S. rela- tions 10%. One time only
Tax Cut	\$200 per adult islander	3 years	-	Increases respect by all Tropicans by 20%
'Special' Building Permit	\$500	Permanent (can be cancelled)		Increases construction costs by 20%. 10% of cost goes to Swiss Bank Account. Hurts standing with Intellectual Faction by 10%
Pan- Caribbean Games	\$7,500	3 years	Sports Complex	Increases tourism rating 50% Increases local entertainment quality 20%. One time only
Mardi Gras	\$3,000	3 years	Pub	Increases tourism rating 20% Increases local entertainment quality 30% Increases crime by 20%
Spring Break Package	\$4,000	3 years	Any Hotel Pub Airport	Increases tourism rating 40%. Increases chance of spring break tourists visiting the island.

	World Geographic Special	\$7,000	3 years	Any Hotel Any Developed Site	Increases tourism rating 30%. Increases intellectual and environmental respect by 30%. Increases all other faction respect by 10%. Increases chance of eco-tourists visiting the island. One time only.
--	--------------------------------	---------	---------	---------------------------------------	---

Political/Religious

	COST	DURATION	REQUIREMENTS	NOTES
Amnesiy	\$500	3 years	Armoury Military fac- tion: cordial or beffer	Greafly increases (by four-fold) the chance of rebels returning to society. A rebel will only return if overall happiness on the island has improved by at least 5% since they became a rebel.
Early Election	\$2,000	Instant	•	Calls for election 1 year after edict. Must wait 2 years to issue again
Inquisition	\$500	Permanent (can be cancelled)	Cathedral Religious Faction: cordial or better	Significantly reduces chance of protests or uprising. Slightly reduces chance of coup. Slightly increases chance of rebels. Decrease liberty by 25%. Decrease fourism by 25%. Residents go to church twice as often.
Book BBQ	\$500	Permanent (can be cancelled)	Church Religious fac- tion: cool or better	Decreases size of intellectual faction by 50% Education rates reduced by 50%
Martial Law	\$5,000	Permaneni (can be cancelled	Military faction: cordial or better	Greatly decreases chance of protests or uprising. No effect on coups and rebels. Decrease crime rate by 40% Decrease productivity by 20% Decrease liberty by 50% Tourism reduced by 50%
Open the Jails	\$3,000	Instant	Prison	All current inmates sent off the island. Decrease U.S. goodwill by 10% for four years. One time only
Papal Visif	\$10,000	3 years	Cathedral Religious faction: cordial or better	Increase religious respect by 50% Increases all other faction respect by 15% Increase local religious happiness by 25% One time only

Conscription	\$2,500	Permanent (can be cancelled)	Army Base	Uneducated allowed to be soldiers. Vacancies in Guard Posts are filled with conscripts who serve 5-year terms. A conscript might emigrate when drafted if his intellectual rat- ing exceeds his militarist rating. A conscript might join the rebels when drafted if he is not happy or militarist enough. Conscripts are 50% more likely to flee in battle.
Military Modernisation	\$500 per Army Base and \$50 per General or Soldier, per year	10 years (can be cancelled)	Army Base	Increases efficiency of military by 20%. Significantly improves quality of housing and health care at Army Bases.

SOCIAL

	COST	DURATION	REQUIREMENTS	NOTES
Prohibition	\$500	Permanent (can be cancelled)	-	Increases worker productivity by 10% Increase in religious respect by 10%. Closes all rum distilleries, pubs, and nightclubs Increases crime raie by 100%
Literacy Program	\$500	Permanent (can be cancelled)	High School	Workers and students learn faster 30% faster. Costs \$2/Tropican annu- ally to maintain
Contraception Ban	\$500	Permanent (can be cancelled)	Church Religious Faction: cool or better	Increases birth rate by 30% Increases religious respect by 10%. Decreases intellectual respect by 30%
Anti-Litter Ordinance	\$500	Permanent (can be cancelled)		Reduces pollution by individuals 50%. (No impact on factory/building pollution) Reduces liberty by 10%
Sensitivity Training	\$500	Permaneni (can be cancelled)	-	Reduces soldier and policeman ill- will by 50%. Costs \$50/solder and policeman annually to maintain
Food for the People	\$500	Permanent (can be cancelled)	-	Doubles food consumption. Increases food quality ratings by 20% (if there is enough food to go around.)

	Social Security	\$500	Permanent (can be cancelled)		Pays two-thirds of the average wage to retirees and students. Increases respect by all Tropicans by 5%.
--	--------------------	-------	------------------------------------	--	--

Appendix E HOT KEYS

Α	Almanac window
T	Toggle trees off
В	Toggle building transparency
G	Toggle grid on
w	Toggle weather graphics off (i.e. clouds)
М	View last Message
Q	
S	Save game
L	Load game
Shift-T	Track selected unit
+	Increase game speed
	Decrease game speed
Pause	Pause (or unpause) the game
NumPad 8	Zoom in
NumPad 2	Zoom out
NumPad 4	Rotate left
NumPad 6	Rotate right
F2	Settings window
F3	Toggle to 8 bit graphics
F4	Toggle full screen/window mode
F6	Go down one resolution (i.e. from 1024 x 768 to 800 x 600)
F7	
	Toggle hardware rendering on/off.

Also, the wheel on the mouse is functional if you have it - scrolling it changes zoom level, and pressing it down and moving the mouse allows free screen scrolling. The right mouse button can also be held down to allow free screen scrolling.

Credits

TROPICO GOLD

Development: PopTop Software

Executive Producer: Phil Steinmeyer

Producer: Mark Asher

Scenario creation: Mark Asher, Daniel Eichling, Scott Vail

Box art: David Deen

Documentary Filming and Production: Mark Asher. Nathan Harris

TROPICO

Development: PopTop Software

Executive Producer / Game Design: Phil Steinmever

Producer (UK): Andrew Morley

Game Programming: Brent Smith. Phil Steinmever

Engine Programming:

Phil Steinmeyer, Guillermo J. Garci-Sampedro

Scenario Design: Brent Smith, Daniel Eichling

Additional Design: Franz Felsl

Cover / Box Art: David Deen

Art - Characters: David Deen, Craig Matchett Art - Buildings:

Steve Mohesky, Franz Felsl Craig Matchett, Paul Mullen, David Deen, Brian Feldges

Art - Landscape: **Todd Bergantz**

Art - Interface: Paul Mullen

Art - Cut Scenes / Video:

Brian Feldges

Art - 3D Vehicles:

Guillermo J. Garci-Sampedro

Sound: Paul Mullen

Webmaster: David Deen, Franz Felsl

Manual:

David Deen, Kendahl Johnson, "Mr. X"

Testing / Balancing: Everyone

Music Coordinator: Franz Felsl

Music:

Latin Music Specialists

Lead Musician:

Daniel Indart (Vocals, Guitar, Percussion, Keyboards)

Additional Musicians:

Jesus "nino" Perez (Vocals, Flute, Tres, Piano), "Los Corales" Oscar Luis Morejon & Narciso Garcia (Vocals, Guitars), Lucho Campillo (Accordeon), Daniel Leon (Vocals)

Production / Co-ordination: Andrew Morley, Ken Jordan

Testing - USA: Take 2 Baltimore QA Technical QA-Supervisor:

Phil Santiago Robert Rybczynski, Ed Beach, Natalya

Abramova, Steven Cole

Programming:

QA-Manager: Chien Yu, Kai Ma Lead Artist: Max Remington

QA-Testers:

Lisa Nawrot, Josh Rose, Josh Noll, Stephen Thomas, Frank Kirchner, Ryan Littlefield, Scott Vail, Stacey Sharpe, Joe Covello, Anne Takeuchi Art - Characters: Mike Reis

Art - Buildings/Vehicles: European Q.A. Headquarters: Max Remington, Erroll Roberts, Todd Brizzi

Tarantula Studios

Art - Edict Movies:

European Test Manager: Max Remington, Erroll Roberts, Mark Lloyd Todd Brizzi, Mike Reis

European Lead Tester: Manual: Julian Turner Ben Knight

European Testers: Scenario Balancing:

Kevin Hobson, Charlie Kinloch, Lee Johnson, Melissa Sawicki, Ed Beach, Bob McNamara, Kit Brown, Phil Deane Ben Knight, Charlie Kibler

TROPICO: PARADISE ISLAND

Development: BreakAway Games, Ltd.

President: Doug Whatley

Executive Producer: Ed Beach

Producer: Bob McNamara

Art Director: Stephen Langmead

Expansion Design:

Ben Knight, Bob McNamara, Melissa Sawicki,

Ed Beach

Scenario Design: Bruce Milligan, Ed Beach

Lead Programmer: Bill Becker

TAKE 2 INTERACTIVE

Executive Producer: Sam Houser

Director of Development:

Jamie King

VP of Marketing: Terry Donovan

VP of Publishing: Chris Mate

Producer: Tim Beggs

> Marketing Director: Greg Bauman

Product Manager: Devin Winterbottom

Channel Mktg. Mgr: Mark Moon

PR:

Jeff Casteneda, Anne Marie Sims, Linn PR

Business Affairs Director:

Simon Little

Mktg. Comm. Coordinator:

Group Operations Director:

Chris Larkin

Anthony Dodd

Creative Services:

Group Production Manager:

Paul Yeates, Jennifer Kolbe

Jon Broadbridge

Graphic Designer: Dawn Silwick

Group Production Coordinator: Chris Madgwick

Mktg. Coordinator:

Group Design Manager:

James Crocker

Pete Stewart

Quality Assurance/Tech Support Manager:

Designer:

Phil Santiago

James Quinlan

Quality Assurance Supervisor:

TAKE 2 UK

Frank Kirchner

UK Marketing Manager:

Quality Assurance Lead: Sarah Seaby

Scott Vail

Product Manager:

Testers:

Gary Sims

Josh Noll, Greg Peeler, Josh Rose, Jon Stephan, Stephen Thomas, Charles Franklin, Ben

Hamel, Dan Karp, Lisa Nawrot

PR Manager: Nick Boulstridge

TAKE 2 QA EUROPE

Technical Support Supervisor:

Syd F. Saunders IV

QA Manager:

Technical Support:

Mark Lloyd

Matt Baros, Andre Liggins, Mykl Ranere,

Lead Tester:

Patty Saneman, Stacey Sharpe, Dave Thomas, Kathy Young

Charlie Kinloch

Special thanks to:

Robb Alvey

Rob Dunkin, Tim Bates, Jono Stones

TAKE 2 INTERACTIVE EUROPE TAKE 2 INTERNATIONAL

Producer: Chris Lacey Vice President of International Marketing:

Christoph Hartmann

Technical Services Manager:

International Product Manager:

Sajjad Majid

Jochen Till


Development Manager:

International Materials Coordinator:

Luke Vernon

Karl Unterholzner

NOTES



CUSTOMER SUPPORT

Every effort has been made to make our products as compatible with current hardware as possible. However if you are experiencing problems with running of one of our titles you may contact our Technical Support staff in one of several ways:

Before contacting Technical Support, please be prepared. In order to assist you as efficiently as possible, we will need to know as much information about your computer and the problem as possible. If you can not provide the information in the check list below, then please contact your computer manufacturers technical support department before contacting Take 2 Interactive, otherwise we will be unable to solve your problem.

THE INFORMATION THAT WE WILL REQUIRE IS AS FOLLOWS:

Contact Details:

- Your name
- e-mail address, daytime telephone number or postal address
- If you are from outside the UK, please specify which country you are contacting us from and the language version of the game you are playing.

SYSTEM DETAILS:

- · PC Brand Name and model
- · Processor speed and manufacturer
- CD-ROM Drive speed and manufacturer
- · Total amount of system RAM
- The make and model of your Video Card / 3D Accelerator together with amount of Video RAM
- . The make and model of your Sound Card
- Mouse and driver information.

Please describe the circumstances, including any error messages, of your problem as clearly as possible.

NOTE: PLEASE DO NOT CONTACT TAKE 2'S TECHNICAL SUPPORT STAFF IN SEARCH OF GAME HINTS. They are neither permitted nor qualified to supply such information.

OUR TECHNICAL SUPPORT CONTACT DETAILS:

Post:	Take 2 Interactive Technical Support
	Unit A, Sovereign Park
	Brenda Road
	Hartlepool
	TS25 1NN
Telephone:	(0870) 1242222 / calls charged at national rate
	(7 days a week from 8am to 10pm (GMT) excluding bank holidays)
Fax:	01429 233677
Email:	take2@startekeurope.com
	tech.support@take2europe.com
Web Address:	www.take2games.co.uk

LIMITED SOFTWARE WARRANTY AND LICENSE AGREEMENT

This LIMITED SOFTWARE WARRANTY AND LICENSE AGREEMENT (this "Agreement"), including the Limited Warranty and other special provisions, is a legal agreement between You (either an individual or an entity) and Take 2 Interactive Software (the "Owner") regarding this software product and the materials contained therein and related thereto. Your act of installing and/or otherwise using the software constitutes Your agreement to be bound by the terms of this Agreement. If You do not agree to the terms of this Agreement, promptly return the software packaging and the accompanying materials (including any hardware, manuals, other written materials and packaging) to the place You obtained them, along with your receipt, for a full refund.

Grant of Limited Non-Exclusive License. This Agreement permits You to use one (1) copy of the software program(s) (the "SOFT-WARE") included in this package for your personal use on a single home or portable computer. The SOFTWARE is in "use" on a computer when it is loaded into temporary memory (i.e., RAM) or installed into the permanent memory (e.g., hard disk, CD-ROM, or other storage device) of that computer. Installation on a network server is strictly prohibited, except under a special and separate network license obtained from Owner; this Agreement shall not serve as such necessary special network license. Installation on a network server constitutes "use" that must comply with the terms of this Agreement. This license is not a sale of the original SOFTWARE or any copy thereof.

Intellectual Property Ownership. Owner retains all right, title and interest to this SOFTWARE and the accompanying manual(s), packaging and other written materials (collectively, the "ACCOMPANYING MATERIALS"), including, but not limited to, all copyrights, trademarks, trade secrets, trade names, proprietary rights, patents, titles, computer codes, audiovisual effects, themes, characters, character names, stories, dialog, settings, artwork, sounds effects, musical works, and moral rights. The SOFTWARE and ACCOMPANYING MATERIALS are protected by United States copyright law and applicable copyright laws and treaties throughout the World. All rights are reserved. The SOFTWARE and ACCOMPANYING MATERIALS may not be copied or reproduced in any manner or medium, in whole or in part, without prior written consent from Owner. Any persons copying or reproducing all or any portion of the SOFTWARE or ACCOMPANYING MATERIALS, in any manner or medium, will be wilfully violating the copyright taws and may be subject to civil or criminal penalties.

SOFTWARE Backup or Archiving. After You install the SOFTWARE into the permanent memory of a computer, You may keep and use the original disk(s) and/or CD-ROM (the "Storage Media") only for backup or archival purposes

Restrictions. Other than as provided specifically in this Agreement, You are not permitted to copy or otherwise reproduce the SOFTWARE or ACCOMPANYING MATERIALS; modify or prepare derivative copies based on the SOFTWARE or ACCOMPANYING MATERIALS: distribute copies of the SOFTWARE or ACCOMPANYING MATERIALS by sale or other transfer of ownership: rent. lease, or lend the SOFTWARE or ACCOMPANYING MATERIALS: or to display the SOFTWARE or ACCOMPANYING MATERIALS publicly. You are expressly prohibited from transmitting the SOFTWARE or ACCOMPANYING MATERIALS electronically or otherwise over the Internet or through any other media or to any other party. You are expressly prohibited from selling or using any characters or other components of the game for any purpose. You are expressly prohibited from selling or otherwise profiting from any levels, add-on packs, sequels or other items based upon or related to the SOFTWARE and ACCOMPANYING MATERIALS or created by utilization of the SOFTWARE's level editor. If you create levels, add-on packs, seguels or other items to the Software using the SOFTWARE's level editor, including the construction of new levels (collectively, the "Modifications"), you are subject to the following restrictions: (i) the SOFTWARE's level editor and associated development tools and documentation (collectively "SDK") are considered separate from the SOFTWARE in the sense that they are not guaranteed or supported by the OWNER. However, the OWNER retains all copyrights and intellectual rights to the SDK, as stated in this license, (ii) your Modifications must require a full, registered copy of the Software to run; (iii) you may not distribute a Modification that contains an executable file which has been changed or modified in any way: (iv) your Modifications must not contain any libelous, defamatory or other illegal material, material that is scandalous or invades the rights of privacy or publicity of any third party, or contain any trademarks, copyright-protected work or other property of third parties; (v) your Modifications must be distributed solely for free. Neither you nor any other person or party may sell them to anyone, commercially exploit them in any way, or charge anyone for using them without a license from the OWNER, OWNER encourages noncommercial distribution of quality Modifications. If you desire to commercially distribute your Modifications, please contact OWNER at the address below for the terms and conditions under which the Modifications may be commercially distributed: (vi) your Modifications shall not be supported by the OWNER. The prohibitions and restrictions in this Section apply to anyone in possession of the Software or any of your Modifications. YOU ARE NOT PERMITTED TO REVERSE ENGINEER, DECOMPILE OR DISASSEMBLE THE SOFTWARE IN ANY WAY. Any copying of the SOFTWARE or ACCOMPANYING MATERIALS not specifically allowed in this Agreement is a violation of this Agreement.

LIMITED WARRANTY AND WARRANTY DISCLAIMERS

LIMITED WARRANTY. Owner warrants that the original Storage Media holding the SOFTWARE is free from defects in materials and workmanship under normal use and service for a period of ninety (90) days from the date of purchase as evidenced by Your receipt. If for any reason You find defects in the Storage Media, or if you are unable to install the SOFTWARE on your home or portable computer, You may return the SOFTWARE and all ACCOMPANYING MATERIALS to the place You obtained it for a full refund. This limited warranty does not apply if You have damaged the SOFTWARE by accident or abuse.

CUSTOMER'S REMEDY. Your exclusive remedies, and the entire liability of Owner, shall be (i) replacement of any original Storage Media with the SOFTWARE or (ii) full refund of the price paid for this SOFTWARE. By opening the sealed software packaging, installing and/or otherwise using the SOFTWARE or ACCOMPANYING MATERIALS, you hereby agree to waive any and all other remedies you may have at law or in equity. Any such remedies you may not waive as a matter of public policy, you hereby assign, or shall assign as they become available, over to Owner.

WARRANTY DISCLAIMERS. EXCEPT FOR THE EXPRESS LIMITED WARRANTY SET FORTH ABOVE, OWNER MAKES NO WARRANTIES, EXPRESS OR IMPLIED, ORAL OR WRITTEN, CONCERNING THE PRODUCTS OR ANY COMPONENT PART THEREOF. ANY IMPLIED WAR-

RANTIES THAT MAY BE IMPOSED BY APPLICABLE LAW ARE LIMITED IN ALL RESPECTS TO THE FULLEST EXTENT ALLOWED AND TO THE DURATION OF THE LIMITED WARRANTY. OWNER DOES NOT REPRESENT, WARRANT OR GUARANTEE THE QUALITY OR THE PERFORMANCE OF THE SOFTWARE OR ACCOMPANYING MATERIALS OTHER THAN AS SET FORTH IN THE ABOVE LIMITED WARRANTY. OWNER ALSO DOES NOT REPRESENT, WARRANT OR GUARANTEE THAT THE SOFTWARE OR ACCOMPANYING MATERIALS' CAPABILITIES WILL MEET YOUR NEEDS OR THAT THE SOFTWARE

WILL CONTINUOUSLY OPERATE, BE ERROR FREE, OR THAT PROBLEMS WILL BE CORRECTED. OWNER DOES NOT REPRESENT THAT THE SOFTWARE WILL OPERATE IN A MULTI-USER ENVIRONMENT. NO ORAL OR WRITTEN INFORMATION OR ADVICE GIVEN BY OWNER, ITS DEALERS, DISTRIBUTORS, DIRECTORS, OFFICERS, EMPLOYEES, AGENTS, CONTRACTORS OR AFFILIATES SHALL CREATE ANY OTHER WARRANTY OR EXTEND OR EXPAND THE SCOPE OF THIS WARRANTY. YOU MAY NOT RELY ON ANY SUCH INFORMATION OR ADVICE. SOME TERRITORIES DO NOT ALLOW LIMITATIONS ON HOW LONG AN IMPLIED WARRANTY LASTS, SO THE ABOVE LIMITATION MAY NOT APPLY TO YOU. THIS LIMITED WARRANTY GIVES YOU SPECIFIC LEGAL RIGHTS AND YOU MAY ALSO HAVE OTHER RIGHTS WHICH MAY VARY FROM TERRITORY TO TERRITORY.

LIABILITY LIMITATION. To the maximum extent permitted by applicable law, and regardless of whether any remedy set forth herein fails of its essential purpose, in No Event will owner, its directors, officers, employees, agents or affiliates nor anyone else involved in the Development, manufacture or distribution of the software or the accompanying materials be liable for any damages whatsoever, including without limitation, direct or indirect; incidental; or consequential damages for personal injury, personal property, loss of business profits, business interruption, loss of business information, loss of feather to read a stored in or used with the software including the cost of recovering or reproducing the text or data, or any other pecuniary loss, arising from or out of the use or inability to use this software. This liability limitation applies even if you or anyone else has advised owner or any of its authorized representatives of the possibility of such damages. Even if such is caused by, arises out of or results from the ordinary, strict, sole or contribution? Wegligence of owner or its directors, officers, employees, agents, contractors or affiliates. Some territories do not allow the exclusion or limitation of incidental or consequential damages, so the above limitation or exclusion may not apply to you.

PRODUCT SUPPORT AND UPDATES

This SOFTWARE is intended to be user-friendly and limited product support is provided by Owner as specified in the ACCOMPANYING MATERIALS

JURISDICTION. TEXAS LAWS GOVERN THIS AGREEMENT, REGARDLESS OF EACH STATE'S CHOICE OF LAW PRINCIPLES, WITH A FORUM AND VENUE OF DALLAS COUNTY, TEXAS. This Agreement may be modified only by a written instrument specifying the modification and executed by both parties. In the event that any provision of this Agreement shall be held to be unenforceable, such provision shall be enforced to the greatest possible extent, with the other provisions of this Agreement to remain in full force and effect.

ENTIRE AGREEMENT. This Agreement represents the entire agreement between the parties, and supersedes any oral or written communications, proposals or prior agreements between the parties or any dealers, distributors, agents or employees.

TERMINATION. This Agreement is valid until terminated.

This Agreement ceases automatically (without any form of notice) if You do not comply with any Agreement provision. You can also end this Agreement by destroying the SOFTWARE and ACCOMPANYING MATERIALS and all copies and reproductions of the SOFTWARE and ACCOMPANYING MATERIALS and deleting and permanently purging the SOFTWARE from any client server or computer on which it has been installed. Program Transfer. You may permanently transfer all of your rights under this Agreement, provided that the recipient agrees to all of the terms of this Agreement, and You agree to transfer all ACCOMPANY-ING MATERIALS and related documents and components and remove the SOFTWARE from Your computer prior. Transferring the SOFTWARE automatically terminates Your license under this Agreement. Equitable Remedies You hereby agree that if the terms of this Agreement are not specifically enforced, Owner will be irreparably damaged, and therefore you agree that Owner shall be entitled, without bond, other security, proof of damages, to appropriate equitable remedies with respect any of this Agreement, in addition to any other available remedies.

OWNER. If You have any questions regarding this Agreement, the enclosed materials, or otherwise, please contact in writing:

Take 2 Interactive Saxon House 2-4 Victoria Street Windsor Berkshire SL4 1EN

© 2002 Gathering of Developers. Tropico, the Tropico logo, PopTop Software, Inc., and the PopTop logo are trademarks of PopTop Software, Inc. BreakAway Games and the BreakAway Games logo are trademarks of BreakAway Games. Gathering of Developers, the Gathering of Developers logo, Take 2 Interactive Software and the Take-Two logo are trademarks of Take 2 Interactive Software. All rights reserved. All other trademarks and copyrights are properties of their respective owners. Uses Bink Video. Copyright 91997-2000 by RAD Game Tools. Inc.

Microsoft and Windows 95, Windows 98 and Windows NT are registered trademarks of Microsoft Corporation. All other trademarks and trade names are properties of their respective owners. Product of the United Kingdom